

CLICKER™ X HB

BOOTS

BINDING..... BOOTS.....

R

K2 is the original American Ski and Snowboard Brand, founded in 1962 in Washington State. It started with a shop. A garage. A barn. An island. It started with an idea. It started with belief. It started with madness and mistakes. From a garage brand to a garage brand gone global. For now and always, K2 continues to thrive with innovation, craftsmanship, and commitment.

PAGE 2



TABLE OF CONTENTS

TEAM	4
SNOWBOARDS	
LANDSCAPE COLLECTION	
WOMEN'S ALL MOUNTAIN	
MEN'S ALL MOUNTAIN	
WOMEN'S FREESTYLE	
MEN'S FREESTYLE	22
DEEP COLLECTION	
YOUTH COLLECTION	
BINDINGS	24 - M 2
WOMEN'S	
SPLITBOARD	
MEN'S	
YOUTH	44


BINDINGS	48
BOOTS	50

WOMEN'S	54
MEN'S	
YOUTH	70
HELMETS	
BAGS	77
SOFTGOODS	79
RENTAL COLLECTION	79
TECH & SPECS	
SNOWBOARD	86
BINDING	94
BOOTS	96
PRODUCT OVERVIEWS	
SNOWBOARD	

K2 SNOWBOARD INTERNATIONAL TEAM

PRO TEAM SAGE KOTSENBERG LEANNE PELOSI JAKE KUZYK DAVID DJITE SEAN PETTIT **CURTIS CISZEK** MATT BELZILE MARK WILSON JODY WACHNIAK PARKER SZUMOWSKI STEVE GRUBER YO AMAGI SEBBE DE BUCK **GABE FERGUSON**

AM TEAM MELISSA RIITANO ANTTI JUSSILA **KENNEDI DECK** DAISUKE WATANABE LORANNE SMANS HANNE EILERSON NOAH PETERSON NOAH BROWN THOMAS DELFINO AYA SATO AITO ITO **JUSTIN PHIPPS KEVIN IGNACIA** LEON GÜTL CAMILLE ARMAND CALEY VANULAR **BOTAND FRICZ**



ALCHEMIST

Terrain: Powder, Sidecountry, Backcountry, Resort. Riding Style: Confident and Aggressive Ability Level: Advanced to Expert

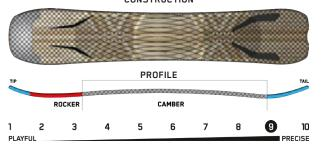


TECH

SnoPhobic Topsheet - Textured snow-shedding top sheet technology. SpaceGlass™ Tip - Reduces swingweight, reduces tip chatter, increases edge hold. ${\tt Spectral Braid}^{\, {\tt M}}$ - Allows torsional flex to be dialed in independently of tip and tail flex. Carbon Power Fork™ - Twin carbon inlays in the the tail of the board for aggresive response. Recess3D - Reduces weight and board chatter without sacrificing strength. SI Core - Renewable, durable, and responsibly sourced - 5 Year Warranty. Wax-Infused Sintered 4001 Base - Hard, resilient, and ultra-fast. Wax infused for premium glide.

KEY FEATURES

Directional Camber Profile, S1 Core, Triax Glass, Spectral Braid, SpaceGlass™, Recess3D, Carbon Power Fork, Wax-Infused Sintered 4001 Base, 2x4 Inserts CONSTRUCTION



SIZE CM	EFF. EDGE CM	TIP/WAIST/TAIL	SIDECUT M	STANCE IN	SETACK IN	WT RANGE LB	WT RANGE KG
154	117	29.3-24.7-28.7	7.29	21"	0.75″	120-200+	54-91+
157	119	29.7-25.0-29.1	7.82	21"	0.75″	120-200+	54-91+
159W	122	31.1-26.3-30.5	7.98	22"	0.75″	130-230+	59-104+
160	122	30.1-25.3-29.5	7.98	22"	0.75"	130-230+	59-104+
163	124	30.5-25.6-29.9	8.14	23"	0.75"	130-230+	59-104+
164W	124	31.5-26.6-30.9	8.14	23"	0.75"	130-230+	59-104+

LANDSCAPE COLLECTION



K2 SNOWBOARDING | 2024/2025

ANTIDOTE

Terrain: Powder, Sidecountry, Backcountry, Resort. Riding Style: Big Mountain Freeride/Freestyle Ability Level: Advanced to Expert



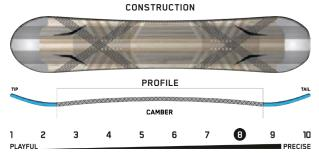
LANDSCAPE COLLECTION

TECH

ICG™ 20 Triax Carbon Fiberglass - Triaxial fiberglass weave w/ 20 integrated carbon stringers. 3D Base Contour - 3mm of spoon-like contour on nose and tail increases predictability. SpaceGlass™ Tip/Tail - Reduces swingweight, reduces tip chatter, increases edge hold. Recess3D - Reduces weight and board chatter without sacrificing strength. Carbon DarkWeb™ - Increased board response and stability and adds pop to tip and tail. A1 Core - Lightweight, snappy, durable, and responsibly sourced - 5 Year Warranty. Wax-Infused Sintered 4001 Base - Hard, resilient, and ultra-fast. Wax infused for premium glide

KEY FEATURES


Twin Camber Profile, A1 Core, ICG[™] 20 Triax Glass, Carbon DarkWeb[™], 3D Base Contour, SpaceGlass[™], Recess3D topsheet, Wax-Infused 4001 Sintered Base, 2x4 Inserts



SIZE CM	EFF. EDGE CM	TIP/WAIST/TAIL	SIDECUT M	STANCE IN	SETACK IN	WT RANGE LB	WT RANGE KG
145	109	28.2-23.9-28.2	8.6/6.0/8.6	19"	0.75"	90-160+	41-73+
148	112	28.6-24.2-28.6	8.8/6.2/8.8	19"	0.75"	90-160+	41-73+
151	114	28.9-24.5-28.9	9.0/6.4/9.0	20"	0.75"	120-190+	54-86+
154	117	29.4-24.9-29.4	9.2/6.6/9.2	21"	0.75"	120-190+	54-86+
157	119	29.8-25.2-29.8	9.4/6.8/9.4	21"	0.75"	120-190+	54-86+
158W	121	30.8-26.2-30.8	9.5/6.9/9.5	22"	0.75"	130-210+	59-95+
159	121	30.0-25.4-30.0	9.5/6.9/9.6	22"	0.75"	130-210+	59-95+
161W	123	31.2-26.5-31.2	9.7/7.1/9.7	23"	0.75"	140-230+	64-104+
162	123	30.4-25.7-30.4	9.7/7.1/9.7	23"	0.75"	140-230+	64-104+
163W	124	31.5-26.7-31.5	9.8/7.2/9.8	23"	0.75"	140-230+	64-104+

EXCAVATOR

Terrain: Powder, Groomers, Resort Riding Style: Confident Carving and Pow Ability Level: Intermediate to Expert



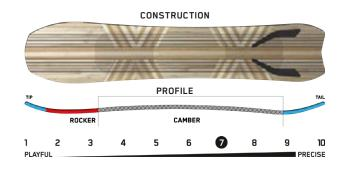
TECH

SnoPhobic Topsheet - Textured snow-shedding top sheet technology

ICG™ 10 Carbon Fiberglass - Biaxial fiberglass weave w/ 10 integrated carbon stringers S1 Core - Renewable, durable, and responsibly sourced - 5 Year Warranty Carbon Power Fork™ - Twin carbon inlays in the the tail of the board for aggresive response. Volume Shift™ - Size down 4-6cm from your uaual snowboard length. Wax-Infused Sintered 4001 Base - Hard, resilient, and ultra-fast. Wax infused for premium glide

KEY FEATURES

Directional Camber Profile, S1 Core, ICG™ 10 Biax Glass, Carbon Power Fork, Wax-Infused Sintered 4001 Base, 2x4 Inserts



SIZE CM	EFF. EDGE CM	TIP/WAIST/TAIL	SIDECUT M	STANCE IN	SETACK IN	WT RANGE LB	WT RANGE KO
142	104	29.9-25.0-27.9	5.5/6.5	19"	0.75″	90-160+	41-73+
146	108	30.5-25.4-28.5	5.7/6.7	19"	0.75″	90-160+	41-73+
150	111	31.3-26.0-29.3	5.9/6.9	20"	0.75″	120-190+	54-86+
154	115	31.8-26.4-29.8	6.1/7.1	21"	0.75″	120-190+	54-86+
158	118	32.4-26.8-30.4	6.3/7.3	22"	0.75"	130-210+	59-95+
162	122	32.7-27.0-30.7	6.5/7.5	23"	0.75"	130-210+	59-95+

MANIFEST

Terrain: Powder, Groomers, Sidecountry, Resort Riding Style: Blg Mountain Freestyle/Freeride Ability Level: Intermediate to Expert

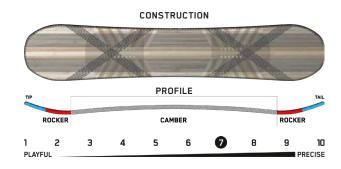


TECH

ICG™ 20 Triax Carbon Fiberglass - Triaxial fiberglass weave w/ 20 integrated carbon stringers. ${\tt Carbon\,DarkWeb^m}$ - Increased board response and stability and adds pop to tip and tail. A1 Core - Lightweight, snappy, durable, and responsibly sourced - 5 Year Warranty. Sintered 4000 Base - Soaks up wax for premium glide while remaining supremely durable.

KEY FEATURES

Directional Combination Camber Profile, A1 Core, ICG™ 20 Triax Glass, Carbon DarkWeb™, Sintered 4000 Base, 2x4 Inserts



SIZE CM	EFF. EDGE CM	TIP/WAIST/TAIL	SIDECUT M	STANCE IN	SETACK IN	WT RANGE LB	WT RANGE KG
144	108	28.3-24.0-28.3	8.2/6.1/8.2	19"	0.50"	90-160+	41-73+
147	111	28.6-24.3-28.6	8.4/6.3/8.4	19"	0.50"	90-160+	41-73+
150	113	29.0-24.6-29.0	8.6/6.5/8.6	20"	0.50"	120-190+	54-86+
153	116	29.5-25.0-29.5	8.8/6.7/8.8	21″	0.50"	120-190+	54-86+
156	118	29.8-25.3-29.8	9.0/6.9/9.0	21″	0.50"	120-190+	54-86+
157W	118	30.6-26.1-30.6	9.0/6.9/9.0	21″	0.50"	120-190+	54-86+
159	121	30.1-25.5-30.1	9.2/7.1/9.2	22"	0.50"	130-210+	59-95+
160W	121	30.9-26.3-30.9	9.2/7.1/9.2	22"	0.50"	130-210+	59-95+
162	123	30.5-25.8-30.5	9.4/7.3/9.4	23"	0.50"	140-230+	64-104+
164W	124	31.2-26.5-31.2	9.5/7.4/9.5	23"	0.50"	140-230+	64-104+

INSTRUMENT

Terrain: Powder, Groomers, Resort Riding Style: All-Mountain Freeride and Carving Ability Level: Intermediate to Advanced



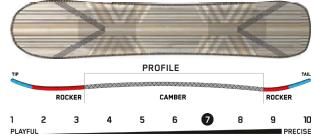
TECH

ICG™ 10 Biax Carbon Fiberglass - Biaxial fiberglass weave w/ 10 integrated carbon stringers. Carbon Torque Forks™ - Carbon stringers from inserts to contact points for responsiveness. S1 Core - Renewable, durable, and responsibly sourced - 5 Year Warranty Sintered 4000 Base - Soaks up wax for premium glide while remaining supremely durable. Volume Shift™ - Size down 3-5cm from your uaual snowboard length.

KEY FEATURES

Directional Camber Profile, S1 Core, ICG™ 10 Biax Glass with Carbon, Carbon Torque Forks™, Sintered 4000 Base, 2x4 Inserts





SIZE CM	EFF. EDGE CM	TIP/WAIST/TAIL	SIDECUT M	STANCE IN	SETACK IN	WT RANGE LB	WT RANGE KG
151	114	30.1-25.4-29.1	7.55	21″	0.75"	110-180+	50-82+
154	117	30.5-25.7-29.5	7.70	21″	0.75"	120-190+	54-86+
157	119	30.9-26.0-29.9	7.86	22"	0.75"	120-200+	54-91+
160	122	31.3-26.3-30.3	8.02	22"	0.75"	130-210+	59-95+
163	124	31.7-26.6-30.7	8.18	23"	0.75"	140-230+	64-104+

K2 SNOWBOARDING | 2024/2025

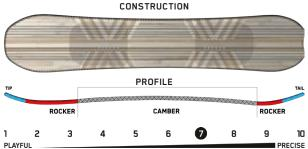


TECH


ICG™ 10 Triax Carbon Fiberglass - Triaxial fiberglass weave w/10 integrated carbon stringers. Al Core - Lightweight, snappy, durable, and responsibly sourced - 5 Year Warranty. Sintered 4000 Base - Soaks up wax for premium glide while remaining supremely durable.

KEY FEATURES

Directional Combination Camber Profile, A1 Core, ICG™ 10 Triax Glass, Sintered 4000 Base, 2x4 Inserts



SIZE	M EFF. EDGE CM	TIP/WAIST/TAIL	SIDECUT M	STANCE IN	SETACK IN	WT RANGE LB	WT RANGE
146	109	28.8-24.3-28.0	5.3/7.3/4.8	19"	0.75″	90 - 160+	41 - 73+
149	112	29.2-24.6-28.4	5.5/7.5/5.0	19"	0.75″	90 - 160+	41 - 73+
151	113	29.4-24.8-28.6	5.6/7.6/5.1	20"	0.75"	120 - 190+	54 - 86+
1510	113	30.0-25.4-29.2	5.6/7.6/5.1	20"	0.75"	120 - 190+	54 - 86+
154	116	29.9-25.2-29.1	5.8/7.8/5.3	21″	0.75″	120 - 190+	54 - 86+
1540	116	30.7-26.0-29.9	5.8/7.8/5.3	21"	0.75″	120 - 190+	54 - 86+
157	118	30.3-25.5-29.5	6.0/8.0/5.5	21″	0.75″	120 - 190+	54 - 86+
157V	118	31.1-26.3-31.1	6.0/8.0/5.5	21"	0.75"	120 - 190+	54 - 86+
159V	121	31.4-26.6-30.6	6.2/8.2/5.7	22"	0.75″	130 - 210+	59 - 95+
160	121	30.6-25.8-29.8	6.2/8.2/5.7	22"	0.75"	130 - 210+	59 - 95+
1620	123	31.8-26.9-31.0	6.4/8.4/5.9	23"	0.75"	140 - 230+	64 - 104+
9 163	123	31.0-26.1-30.2	6.4/8.4/5.9	23"	0.75"	140 - 230+	64 - 104+



Riding Style: All-Mountain Freeride Ability Level: Intermediate to Advanced Ke ... • •

TECH

ALL NEW

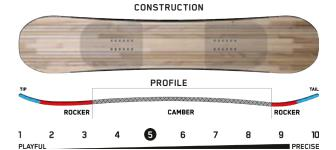
EXTRAVISION

Terrain: Powder, Groomers, Sidecountry, Resort

Rhythm™ Core - Designed to compliment the mechanics and riding style of women riders. ICG™ 10 Biax Carbon Fiberglass - Biaxial fiberglass weave w/ 20 integrated carbon stringers Sintered 4000 Base - Soaks up wax for premium glide while remaining supremely durable.

KEY FEATURES

Directional Combination Camber Profile, Rhythm™ Core, ICG™ 10 Biax Glass with Carbon, Sintered 4000 Base, 2x4 Inserts



SIZE CM	EFF. EDGE CM	TIP/WAIST/TAIL	SIDECUT M	STANCE IN	SETACK IN	WT RANGE LB	WT RANGE KG
139	105	26.9-23.0-26.9	6.60	18''	0.5"	70 - 160+	32 - 73+
142	108	27.3-23.4-27.3	6.80	18''	0.5"	70 - 160+	32 - 73+
145	110	27.7-23.7-27.7	7.00	19''	0.5"	90 - 160+	41 - 73+
147	112	28.0-24.0-28.0	7.10	19''	0.5"	90 - 160+	41 - 73+
149	113	28.2-24.1-28.2	7.25	19''	0.5"	90 - 160+	41 - 73+
149W	113	28.8-24.7-28.8	7.25	19''	0.5"	90 - 160+	41 - 73+
152	116	28.5-24.4-28.5	7.50	20''	0.5"	110 - 180+	50 - 82+
152W	116	29.3-25.2-29.3	7.50	20''	0.5"	110 - 180+	50 - 82+
155W	118	29.7-25.5-29.7	7.70	21''	0.5″	110 - 190+	54 - 86+

K2 SNOWBOARDING | 2024/2025

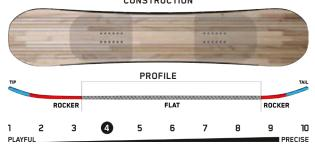


TECH

Rhythm™ Core - Designed to compliment the mechanics and riding style of women riders. ICG™ 10 Biax Carbon Fiberglass - Biaxial fiberglass weave w/ 20 integrated carbon stringers. Extruded 2000 Base - Durable, fast, and resilient without the need for extra maintenance.

KEY FEATURES

Directional Rocker Profile, Rhythm™ Core, ICG™ 10 Biax Glass with Carbon, Extruded 2000 Base, 2x4 Inserts



SIZE CM	EFF. EDGE CM	TIP/WAIST/TAIL	SIDECUT M	STANCE IN	SETACK IN	WT RANGE LB	WT RANGE KG
138	108	27.5-23.7-27.5	7.10	18"	0.75″	90-160+	41-73+
142	111	27.9-23.9-27.9	7.30	19"	0.75″	90-160+	41-73+
146	112	28.4-24.1-28.4	7.40	19"	0.75″	100-170+	45-77+
149	114	28.4-24.2-28.4	7.50	20"	0.75″	100-170+	45-77+
153	122	28.9-24.5-28.9	7.80	21"	0.75"	110-190+	50-86+

CONSTRUCTION

FIRST LITE

Terrain: Groomers, Resort Riding Style: All-Mountain Ability Level: Beginner

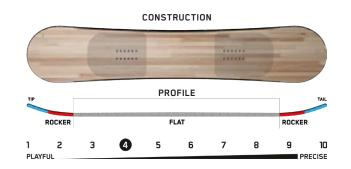


TECH

Aspen Core - Single species wood core provides consistent flex pattern, durability, and snap. Catch-Free^m Tune - Beveled contact points deliver confidence to link turns from day one. Extruded 2000 Base - Durable, fast, and resilient without the need for extra maintenance.

KEY FEATURES

Twin Rocker Profile, Aspen Core, Biax Glass, Extruded 2000 Base, Catch-Free™ Tune, 2x4 Inserts



SIZE CM	EFF. EDGE CM	TIP/WAIST/TAIL	SIDECUT M	STANCE IN	SETACK IN	WT RANGE LB	WT RANGE KG
138	108	27.3-23.2-27.3	7.10	18"	CENTERED	90-160+	41-73+
142	111	27.6-23.4-27.6	7.30	19"	CENTERED	90-160+	41-73+
146	116	28.0-23.6-28.0	7.50	19"	CENTERED	100-170+	45-77+
150	119	28.3-23.8-28.3	7.70	20"	CENTERED	100-170+	45-77+
154	121	28.6-24.0-28.6	7.90	20"	CENTERED	110-190+	50-86+

PAGE 12





ALL NEW **ALMANAC** Terrain: Powder, Groomers, Sidecountry, Resort Riding Style: All-Mountain Freestyle

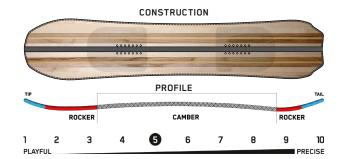


TECH

BAP Core - Tri-species renewable wood core deliver a strong, lightweight, and responsive ride. Ollie Bar™ - Pre-curved carbon fiber strip between the inserts for ultimate pop. Sintered 4000 Base - Soaks up wax for premium glide while remaining supremely durable. Volume Shift™ - Size down 3-5cm from your usual snowboard length. Carbon Backbone™ - Designed to add snap and pop to every ollie and takeoff.

KEY FEATURES

Directional Combination Camber Profile, Biax Glass, Ollie Bar™, Volume Shift™, Sintered 4000 Base, Carbon Backbone™



SIZE CM	EFF. EDGE CM	TIP/WAIST/TAIL	SIDECUT M	STANCE IN	SETACK IN	WT RANGE LB	WT RANGE KG
137	102	28.7-24.2-27.5	6.00	18"	CENTERED	70 - 160+	32 - 73+
141	104	29.2-24.6-28.0	6.20	19''	CENTERED	90 - 160+	41 - 73+
145	108	29.8-25.1-28.6	6.40	20''	CENTERED	110 - 180+	50 - 82+
149	110	30.5-25.7-29.3	6.60	21''	CENTERED	130 - 220+	59 - 104+
153	114	31.3-26.3-30.1	6.80	21''	CENTERED	130 - 220+	59 - 104+
157	117	31.9-26.8-30.7	7.00	22''	CENTERED	130 - 220+	59 - 104+
161	121	32.4-27.2-31.2	7.90	23''	CENTERED	140 - 230+	64 - 104+

K2 SNOWBOARDING | 2024/2025

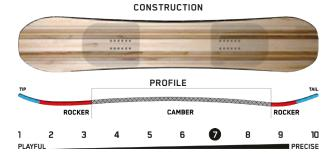


TECH

BAP Core - Tri-species renewable wood core deliver a strong, lightweight, and responsive ride. ICG™ 10 Biax Carbon Fiberglass - Biaxial fiberglass weave w/ 10 integrated carbon stringers. Sintered 4000 Base - Soaks up wax for premium glide while remaining supremely durable.

KEY FEATURES


Directional Combination Camber Profile, BAP Core, ICG™ 10 Biax Glass with Carbon, Sintered 4000 Base, 2x4 Inserts



SIZE CM	EFF. EDGE CM	TIP/WAIST/TAIL	SIDECUT M	STANCE IN	SETACK IN	WT RANGE LB	WT RANGE KG
149	113	28.2-24.1-28.2	7.25	19''	0.5"	90 - 160+	41 - 73+
152	116	28.5-24.4-28.5	7.50	20"	0.5"	110 - 180+	50 - 82+
155	118	28.9-24.7-28.9	7.70	21"	0.5″	120 - 190+	54 - 86+
157	119	29.1-24.9-29.1	7.80	21"	0.5″	120 - 190+	54 - 86+
157W	119	29.9-25.7-29.9	7.80	20"	0.5"	110 - 180+	50 - 82+
159	122	29.5-25.1-29.5	7.90	22''	0.5″	130 - 220+	59 - 100+
159W	122	30.3-25.9-30.3	7.90	22''	0.5″	130 - 220+	59 - 100+
162	123	29.7-25.4-29.7	8.10	23''	0.5″	140 - 230+	64 - 104+
162W	123	30.5-26.2-30.5	8.10	23''	0.5″	140 - 230+	64 - 104+
165W	126	31.0-26.6-31.0	8.30	23''	0.5″	140 - 230+	64 - 104+

GATEWAY POP

Terrain: Powder, Groomers, Resort Riding Style: All-Mountain Ability Level: Intermediate to Advanced

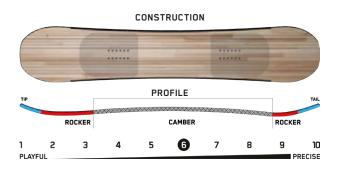


TECH

Aspen Core - Single species wood core provides consistent flex pattern, durability, and snap. ICG™ 10 Biax Carbon Fiberglass - Biaxial fiberglass weave w/ 10 integrated carbon stringers. Extruded 2000 Base - Durable, fast, and resilient without the need for extra maintenance.

KEY FEATURES

Directional Combination Camber Profile, Aspen Core, ICG™ 10 Biax Glass, Extruded 2000 Base, 2x4 Inserts



SIZE CM	EFF. EDGE CM	TIP/WAIST/TAIL	SIDECUT M	STANCE IN	SETACK IN	WT RANGE LB	WT RANGE KG
150	117	28.2-24.2-28.2	7.50	20"	0.75"	110-180+	50-82+
153	117	28.6-24.5-28.6	7.90	21″	0.75"	120-190+	54-86+
156	119	28.7-24.7-28.7	8.00	22"	0.75"	120-190+	54-86+
159	122	29.1-24.9-29.1	8.10	22"	0.75"	130-200+	59-91+
162	125	29.5-25.1-29.5	8.20	23"	0.75"	130-220+	59-100+
157W	119	30.3-26-30.3	8.00	22"	0.75"	130-220+	59-100+
160W	122	30.7-26.3-30.7	8.10	22"	0.75"	130-220+	59-100+
164W	127	31.3-26.6-31.3	8.20	23"	0.75"	140-230+	64-104+

GATEWAY Terrain: Powder, Groomers, Resort

Riding Style: All-Mountain Ability Level: Beginner to Intermediate

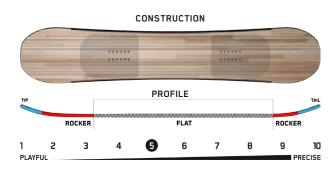


TECH

Aspen Core - Single species wood core provides consistent flex pattern, durability, and snap. ICG™ 10 Biax Carbon Fiberglass - Biaxial fiberglass weave w/ 10 integrated carbon stringers. Extruded 2000 Base - Durable, fast, and resilient without the need for extra maintenance.

KEY FEATURES

Directional Rocker Profile, Aspen Core, ICG™ 10 Biax Glass, Extruded 2000 Base, 2x4 Inserts



SIZE CM	EFF. EDGE CM	TIP/WAIST/TAIL	SIDECUT M	STANCE IN	SETACK IN	WT RANGE LB	WT RANGE KG
150	117	28.2-24.2-28.2	7.50	20"	0.75"	110-180+	50-82+
153	117	28.6-24.5-28.6	7.90	21"	0.75"	120-190+	54-86+
156	119	28.7-24.7-28.7	8.00	22"	0.75"	120-190+	54-86+
159	122	29.1-24.9-29.1	8.10	22"	0.75"	130-200+	59-91+
162	125	29.5-25.1-29.5	8.20	23"	0.75"	130-220+	59-100+
157W	119	30.3-26-30.3	8.00	22"	0.75"	130-220+	59-100+
160W	122	30.7-26.3-30.7	8.10	22"	0.75"	130-220+	59-100+
164W	127	31.3-26.6-31.3	8.20	23"	0.75"	140-230+	64-104+

STANDARD Terrain: Groomers, Resort

Riding Style: All-Mountain Ability Level: Beginner

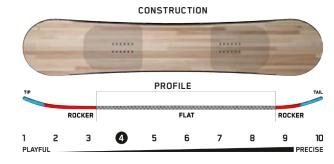


TECH

Aspen Core - Single species wood core provides consistent flex pattern, durability, and snap. Catch-Free™ Tune - Beveled contact points deliver confidence to link turns from day one. Extruded 2000 Base - Durable, fast, and resilient without the need for extra maintenance.


KEY FEATURES

Directional Rocker Profile, Aspen Core, Biax Glass, Extruded 2000 Base, Catch-Free™ Tune, 2x4 Inserts



SIZE CM	EFF. EDGE CM	TIP/WAIST/TAIL	SIDECUT M	STANCE IN	SETACK IN	WT RANGE LB	WT RANGE KG
152	119	29.0-24.7-29.0	8.00	21″	0.75″	120-200+	54-91+
155	122	29.3-24.9-29.3	8.10	21″	0.75″	120-200+	54-91+
158	124	29.7-25.1-29.7	8.20	22"	0.75″	130-210+	59-95+
156W	122	30.6-26.2-30.6	8.10	21″	0.75″	130-210+	59-95+
159W	127	31.3-26.5-31.3	8.20	22"	0.75"	130-220+	59-100+
163W	130	31.7-26.8-31.7	8.30	23"	0.75"	140-230+	64-104+

K2 SNOWBOARDING | 2024/2025



MEDIUM Terrain: Park, Street, Resort Riding Style: Freestyle Ability Level: Intermediate to Expert

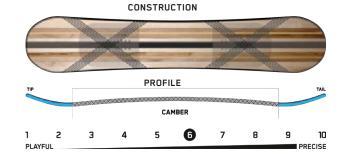


TECH


BAP Core - Tri-species renewable wood core deliver a strong, lightweight, and responsive ride. ${\tt Carbon\,DarkWeb^m}$ - Increased board response and stability and adds pop to tip and tail. Carbon Backbone™ - Pre-curved carbon fiber strip between the inserts for ultimate pop. Sintered 4000 Base - Soaks up wax for premium glide while remaining supremely durable.

KEY FEATURES

Twin Camber Profile, BAP Core, Triax Glass, Carbon DarkWeb™, Carbon Backbone™, Sintered 4000 Base, 2x4 Inserts



SIZE CM	EFF. EDGE CM	TIP/WAIST/TAIL	SIDECUT M	STANCE IN	SETACK IN	WT RANGE LB	WT RANGE KG
141	109	27.5-23.5-27.5	6.80	18"	CENTERED	90-160+	41-73+
144	112	27.9-23.8-27.9	7.00	19"	CENTERED	90-160+	41-73+
147	114	28.4-24.2-28.4	7.20	19"	CENTERED	90-160+	41-73+
149	116	28.6-24.4-28.6	7.30	20"	CENTERED	110-180+	50-82+
152	118	29.0-24.7 29.0	7.50	21″	CENTERED	120-190+	54-86+
154W	121	30.2-25.8-30.2	7.70	21″	CENTERED	130-220+	59-100+
155	121	29.4-25.1-29.4	7.70	21″	CENTERED	130-230+	59-104+
157	122	29.6-25.2-29.6	7.80	21″	CENTERED	130-220+	59-100+
158W	123	30.7-26.2-30.7	7.90	22"	CENTERED	130-230+	59-104+
159	123	29.9-25.4-29.9	7.90	22"	CENTERED	130-230+	59-104+



K2 SNOWBOARDING | 2024/2025

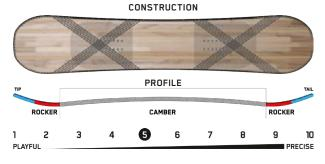


TECH

Rhythm™ Core - Designed to compliment the mechanics and riding style of women riders. ${\tt Carbon\,DarkWeb^m}$ - Increased board response and stability and adds pop to tip and tail. Sintered 4000 Base - Soaks up wax for premium glide while remaining supremely durable.

KEY FEATURES

Twin Combination Camber Profile, Rhythm™ Core, Triax Glass, Carbon DarkWeb™, Sintered 4000 Base, 2x4 Inserts



SIZE CM	EFF. EDGE CM	TIP/WAIST/TAIL	SIDECUT M	STANCE IN	SETACK IN	WT RANGE LB	WT RANGE KG
140	108	27.9-24.1-27.9	7.20	18"	CENTERED	90-160+	41-73+
144	110	28.3-24.2-28.3	7.30	19"	CENTERED	90-160+	41-73+
147	113	28.6-24.4-28.6	7.40	19"	CENTERED	100-170+	45-77+
149	116	28.9-24.6-28.9	7.50	20"	CENTERED	100-170+	45-77+
152	118	29.2-24.8-29.2	7.60	21"	CENTERED	110-190+	50-86+

PAGE 19

LIME LITE Terrain: Park, Jibs, Street, Resort Riding Style: Freestyle Ability Level: Beginner to Advanced

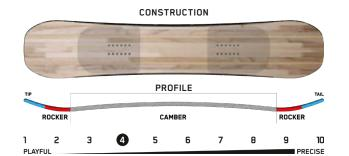


TECH


Rhythm™ Core - Designed to compliment the mechanics and riding style of women riders. Biax Fiberglass - A lightweight fiberglass weave at 0 *and 90* provide consistent, smooth flex. Extruded 2000 Base - Durable, fast, and resilient without the need for extra maintenance.


KEY FEATURES

Twin Combination Camber Profile, Rhythm™ Core, Biax Glass, Extruded 2000 Base, 2x4 Inserts



SIZE CM	EFF. EDGE CM	TIP/WAIST/TAIL	SIDECUT M	STANCE IN	SETACK IN	WT RANGE LB	WT RANGE
138	109	27.2-23.6-27.2	7.20	19"	CENTERED	90-160+	41-73+
142	112	27.5-23.8-27.5	7.30	19"	CENTERED	90-160+	41-73+
146	114	27.8-24.0-27.8	7.40	20"	CENTERED	100-170+	45-77+
149	117	28.4-24.2-28.4	7.50	20"	CENTERED	100-170+	45-77+
153	119	28.5-24.4-28.5	7.60	21"	CENTERED	110-190+	50-86+





MEN'S FREESTYLE

HYPNOTIST Terrain: Park, Resort Riding Style: Freestyle Ability Level: Advanced to Expert




TECH

BAP Core - Tri-species renewable wood core deliver a strong, lightweight, and responsive ride. SpaceGlass™ Tip/Tail - Reduces swingweight, reduces tip chatter, increases edge hold. Carbon DarkWeb™ - Increased board response and stability and adds pop to tip and tail. Carbon Backbone™ - Pre-curved carbon fiber strip between the inserts for ultimate pop. Wax-Infused Sintered 4001 Base - Hard, resilient, and ultra-fast. Wax infused for premium glide.

KEY FEATURES

Twin Camber Profile, BAP Core, SpaceGlass™ Tip/Tail, Triax Glass, Carbon DarkWeb™, Carbon Backbone™, Wax-Infused Sintered 4001 Base, 2x4 Inserts

CONSTRUCTION



SIZE CM	EFF. EDGE CM	TIP/WAIST/TAIL	SIDECUT M	STANCE IN	SETACK IN	WT RANGE LB	WT RANGE KG
149	117	28.6-24.5-28.6	7.60	19"	CENTERED	90-160+	41-73+
152	119	29.0-24.8-29.0	7.80	20"	CENTERED	110-180+	50-82+
154W	121	30.1-25.9-30.1	8.00	21"	CENTERED	120-190+	54-86+
155	122	29.4-25.1-29.4	8.00	21"	CENTERED	120-190+	54-86+
157W	123	30.5-26.2-30.5	8.20	21"	CENTERED	130-230+	59-104+
158	125	29.8-25.4-29.8	8.20	22"	CENTERED	130-220+	59-100+
160W	126	30.9-26.5-30.9	8.40	22"	CENTERED	130-230+	59-104+
161	127	30.2-25.7-30.2	8.40	22"	CENTERED	130-230+	59-104+

K2 SNOWBOARDING | 2024/2025



Terrain: Park, Street, Resort Riding Style: Freestyle Ability Level: Intermediate to Expert



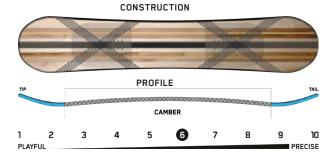
MEN'S FREESTYLE

TECH

BAP Core - Tri-species renewable wood core deliver a strong, lightweight, and responsive ride. Carbon DarkWeb™ - Increased board response and stability and adds pop to tip and tail. Carbon Backbone™ - Pre-curved carbon fiber strip between the inserts for ultimate pop. Sintered 4000 Base - Soaks up wax for premium glide while remaining supremely durable.

KEY FEATURES

Twin Camber Profile, BAP Core, Triax Glass, Carbon DarkWeb™, Carbon Backbone™, Sintered 4000 Base, 2x4 Inserts



SIZE CM	EFF. EDGE CM	TIP/WAIST/TAIL	SIDECUT M	STANCE IN	SETACK IN	WT RANGE LB	WT RANGE KG
141	109	27.5-23.5-27.5	6.80	18"	CENTERED	90-160+	41-73+
144	112	27.9-23.8-27.9	7.00	19"	CENTERED	90-160+	41-73+
147	114	28.4-24.2-28.4	7.20	19"	CENTERED	90-160+	41-73+
149	116	28.6-24.4-28.6	7.30	20"	CENTERED	110-180+	50-82+
152	118	29.0-24.7 29.0	7.50	21"	CENTERED	120-190+	54-86+
154W	121	30.2-25.8-30.2	7.70	21"	CENTERED	130-220+	59-100+
155	121	29.4-25.1-29.4	7.70	21"	CENTERED	130-230+	59-104+
157	122	29.6-25.2-29.6	7.80	21"	CENTERED	130-220+	59-100+
158W	123	30.7-26.2-30.7	7.90	22"	CENTERED	130-230+	59-104+
159	123	29.9-25.4-29.9	7.90	22"	CENTERED	130-230+	59-104+

AFTERBLACK

Terrain: Park, Street, Resort Riding Style: Freestyle Ability Level: Intermediate to Advanced



0.6 245 10 2 Stor. ~ 0 -24

WORLD PEACE

Terrain: Park, Jibs, Street, Resort

Ability Level: Intermediate to Advanced

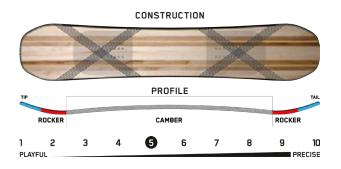
Riding Style: Freestyle

TECH

BAP Core - Tri-species renewable wood core deliver a strong, lightweight, and responsive ride. ${\tt Carbon\,DarkWeb^m}$ - Increased board response and stability and adds pop to tip and tail. Sintered 4000 Base - Soaks up wax for premium glide while remaining supremely durable.

KEY FEATURES

Twin Combination Camber Profile, BAP Core, Triax Glass, Carbon DarkWeb™, Sintered 4000 Base, 2x4 Inserts



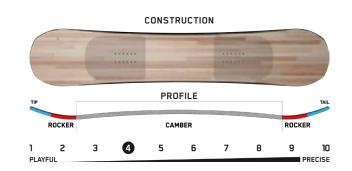
SIZE CM	EFF. EDGE CM	TIP/WAIST/TAIL	SIDECUT M	STANCE IN	SETACK IN	WT RANGE LB	WT RANGE KG
149	114	28.5-24.5-28.5	7.50	19"	CENTERED	110-180+	50-82+
151	117	28.8-24.7-28.8	7.70	20"	CENTERED	120-190+	54-86+
154	119	29.3-25.1-29.3	7.90	21"	CENTERED	120-190+	54-86+
157	122	29.7-25.4-29.7	8.10	21"	CENTERED	130-200+	59-91+
160	124	30.0-25.7-30.0	8.30	22"	CENTERED	130-220+	59-100+
156W	122	30.5-26.2-30.5	8.10	21"	CENTERED	130-220+	59-100+
159W	124	30.8-26.5-30.8	8.30	22"	CENTERED	130-230+	59-104+

TECH

Aspen Core - Single species wood core provides consistent flex pattern, durability, and snap. Biax Fiberglass - A lightweight fiberglass weave at 0 °and 90° provide consistent, smooth flex. Sintered 4000 Base - Soaks up wax for premium glide while remaining supremely durable.

KEY FEATURES

Twin Combination Camber Profile, Aspen Core, Biax Glass, Sintered 4000 Base, 2x4 Inserts



SIZE CM	EFF. EDGE CM	TIP/WAIST/TAIL	SIDECUT M	STANCE IN	SETACK IN	WT RANGE LB	WT RANGE KG
148	114	28.9-24.6-28.9	7.7/7.3/7.7	19"	CENTERED	90-160+	41-73+
151	117	29.2-24.9-29.2	7.9/7.5/7.9	20"	CENTERED	120-190+	54-86+
154	120	29.6-25.2-29.6	8.1/7.7/8.1	21"	CENTERED	120-190+	54-86+
157	122	29.9-25.4-29.9	8.3/7.9/8.3	22"	CENTERED	130-210+	59-95+
152W	117	30.0-25.7-30.0	7.9/7.5/7.9	20"	CENTERED	120-190+	54-86+
155W	120	30.4-26.0-30.4	8.1/7.7/8.1	21"	CENTERED	120-190+	54-86+
158W	122	30.7-26.2-30.7	8.3/7.9/8.3	22"	CENTERED	130-210+	59-95+

GEOMETRIC Terrain: Park, Jibs, Street, Resort Riding Style: Freestyle



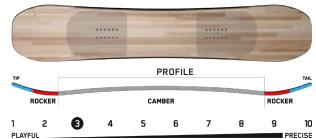
TECH

Aspen Core - Single species wood core provides consistent flex pattern, durability, and snap. Biax Fiberglass - A lightweight fiberglass weave at 0 °and 90° provide consistent, smooth flex. Extruded 2000 Base - Durable, fast, and resilient without the need for extra maintenance.

KEY FEATURES

Twin Combination Camber Profile, Aspen Core, Biax Glass, Extruded 2000 Base, 2x4 Inserts

CONSTRUCTION



0.75 014			0.0000		0.5.7.0.4.00		
SIZE CM	EFF. EDGE CM	TIP/WAIST/TAIL	SIDECUT M	STANCE IN	SETACK IN	WI RANGE LB	WI RANGE KG
144	106	28.2-24.5-28.2	7.50	19"	CENTERED	110-180+	50-82+
148	110	28.6-24.7-28.6	7.60	20"	CENTERED	120-190+	54-86+
152	114	29.0-24.9-29.0	7.70	21"	CENTERED	120-190+	54-86+
156	118	29.4-25.1-29.4	7.80	22"	CENTERED	130-200+	59-91+
151W	113	30.1-26.0-30.1	7.70	21"	CENTERED	120-190+	54-86+
154W	116	30.4-26.2-30.4	7.80	21"	CENTERED	130-200+	59-91+
157W	119	30.7-26.4-30.7	7.90	22"	CENTERED	130-200+	59-91+

K2 SNOWBOARDING | 2024/2025





FREELOADER

Terrain: Splitboarding, Backcountry Riding Style: All-Mountain Freeride Ability Level: Intermediate to Expert




TECH

SnoPhobic Topsheet - Textured snow-shedding top sheet technology. Paulownia Tour-Lite Core - Strong responsive, and 500g lighter than average core weight. ICG™ 20 Triax Carbon Fiberglass - Biaxial fiberglass weave w/ 20 integrated carbon stringers. Karakoram Clips - USA Made Tip and Tail Clips for Unmatched Security Carbon Infused Sintered 5500 Base - The highest perfomance base meterial in the K2 line.

KEY FEATURES

Directional Combination Camber Profile, ICG™ 20 Triax Glass, Carbon Infused Sintered 5500 Base, Splitrack™ Inserts, Karakoram Ultra Clips, Mount Pucks

CONSTRUCTION



SIZE CM	EFF. EDGE CM	TIP/WAIST/TAIL	SIDECUT M	STANCE IN	SETACK IN	WT RANGE LB	WT RANGE KG
147	108	28-23.8-27.6	7.70	19"	1″	90 - 160+	41 - 73+
151	111	28.6-24.2-28.2	7.70	20"	1″	120 - 190+	54 - 86+
156	115	29.5-24.8-29.1	7.70	21"	1"	120 - 190+	54 - 86+
159	117	29.8-25-29.4	7.70	22"	1"	130 - 210+	59 - 95+
162	119	30.2-25.2-29.8	7.70	23"	1″	130 - 210+	59 - 95+
158W	116	30.4-25.6-30	7.70	22"	1"	130 - 200+	59 - 91+
163W	120	31.4-26.4-31	7.70	23"	1"	130 - 210+	59 - 95+
166W	122	32.1-26.9-31.7	7.70	23"	1"	140 - 230+	64 - 104+

K2 SNOWBOARDING | 2024/2025





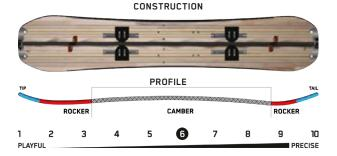
DEEP COLLECTION

TECH

ICG™ 10 Biax Carbon Fiberglass - Biaxial fiberglass weave w/ 10 integrated carbon stringers. BAP Core - Tri-species renewable wood core deliver a strong, lightweight, and responsive ride. Sintered 4000 Base - Soaks up wax for premium glide while remaining supremely durable.

KEY FEATURES

Directional Combination Camber Profile, BAP Core, ICG™ 10 Biax Glass with Carbon, Sintered 4000 Base, Splitrack™ Inserts, Package complete with Skins, Hardware, and Mount Pucks



SIZE CM	EFF. EDGE CM	TIP/WAIST/TAIL	SIDECUT M	STANCE IN	SETACK IN	WT RANGE LB	WT RANGE KG
147	108	28.0-23.8-27.6	7.70	19"	1"	90-160+	41-73+
151	111	28.6-24.2-28.2	7.70	20"	1"	120-190+	54-86+
156	115	29.5-24.8-29.1	7.70	21"	1"	120-190+	54-86+
159	117	29.8-25-29.4	7.70	22"	1"	130-210+	59-95+
162	119	30.2-25.2-29.8	7.70	23"	1"	130-210+	59-95+
158W	116	30.4-25.6-30.0	7.70	22"	1"	130-200+	59-91+
163W	120	31.4-26.4-31.0	7.70	23"	1"	130-210+	59-95+
166W	122	32.1-26.9-31.7	7.70	23"	1"	140-230+	64-104+

PAGE 27

ISOLATOR Terrain: Splitboarding, Backcountry

Riding Style: All-Mountain Freeride Ability Level: Intermediate to Expert

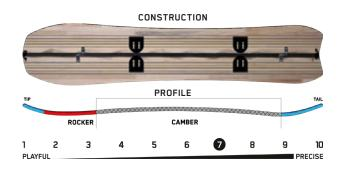


TECH SnoPhobic Topsheet - Textured snow-shedding top sheet technology.

Paulownia Tour-Lite Core - Strong responsive, and 500g lighter than average core weight. ICG™ 10 Biax Carbon Fiberglass - Biaxial fiberglass weave w/ 20 integrated carbon stringers. Karakoram Clips - USA Made Tip and Tail Clips for Unmatched Security Volume Shift™ - Size down 4-6cm from your uaual snowboard length.

Wax-Infused Sintered 4001 Base - Hard, resilient, and ultra-fast. Wax infused for premium glide KEY FEATURES

Directional Camber Profile, Paulownia Tour-Lite Core, ICG™ 10 Biax Glass, Wax-Infused Sintered 4001 Base, Splitrack™ Inserts



SIZE CM	EFF. EDGE CM	TIP/WAIST/TAIL	SIDECUT M	STANCE IN	SETACK IN	WT RANGE LB	WT RANGE KG
142	104	29.9-25.0-27.9	5.5/6.5	19"	0.75″	90 - 160+	41 - 73+
146	108	30.5-25.4-28.5	5.7/6.7	19"	0.75″	90 - 160+	41 - 73+
150	111	31.3-26.0-29.3	5.9/6.9	20"	0.75″	120 - 190+	54 - 86+
154	115	31.8-26.4-29.8	6.1/7.1	21"	0.75″	120 - 190+	54 - 86+
158	118	32.4-26.8-30.4	6.3/7.3	22"	0.75″	130 - 210+	59 - 95+
162	122	32.7-27.0-30.7	6.5/7.5	23"	0.75"	130 - 210+	59 - 95+





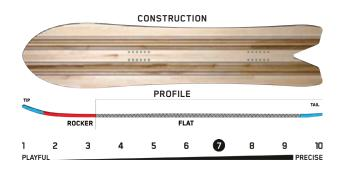
TECH

ICG™ 10 Biax Carbon Fiberglass - Biaxial fiberglass weave w/ 10 integrated carbon stringers. Bambooyah™ Core - Renewable, responsive, and ultra-strong - 5 year warranty. 3D Base Contour - 8mm of spoon-like contour on nose and tail increases predictability/float. Sintered 4000 Base - Soaks up wax for premium glide while remaining supremely durable.

0

KEY FEATURES

Directional Rocker Profile, Bambooyah™ Core, ICG™ 10 Biax Glass with Carbon, Volume Shift™, 3D Contour Nose, Sintered 4000 Base



SIZE CM	EFF. EDGE CM	TIP/WAIST/TAIL	SIDECUT M	STANCE IN	SETACK IN	WT RANGE LB	WT RANGE KG
140	99	31.3-26.8-29.3	6.20	20"	0.75"	90-160+	41-73+
144	101	32.1-276-30.1	6.40	21"	0.75"	90-160+	41-73+
148	105	32.7-28.0-30.7	6.60	22"	0.75"	120-190+	54-86+
152	109	33.3-28.4-31.3	6.80	22"	0.75"	130-210+	59-95+

NISEKO PLEASURES

Terrain: Powder, Groomers, Backcountry Riding Style: All-Mountain Freestyle Ability Level: Intermediate to Expert

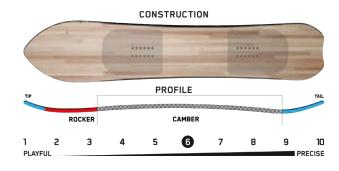


TECH

Biax Fiberglass - A lightweight fiberglass weave at 0 °and 90° provide consistent, smooth flex. Bambooyah™ Core - Renewable and Stronger than Hell - Comes with a 5 Year Warranty Carbon Infused Sintered 5500 Base - The highest perfomance base meterial in the K2 line.

KEY FEATURES

Directional Combination Camber Profile, Bambooyah™ Core, Biax Glass, Volume Shift™, Carbon Infused 5500 Sintered Base, 2x4 Inserts



SIZE (M EF	F. EDGE CM	TIP/WAIST/TAIL	SIDECUT M	STANCE IN	SETACK IN	WT RANGE LB	WT RANGE KG
151		112	30.9-26.1-28.7	7.40	20"	0.75″	110-190+	50-86+
156		117	32.1-27.1-29.9	7.70	21"	0.75″	130-230+	59-104+

K2 SNOWBOARDING | 2024/2025

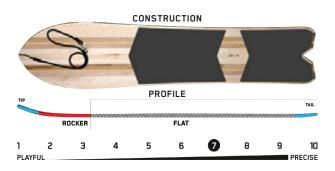


TECH

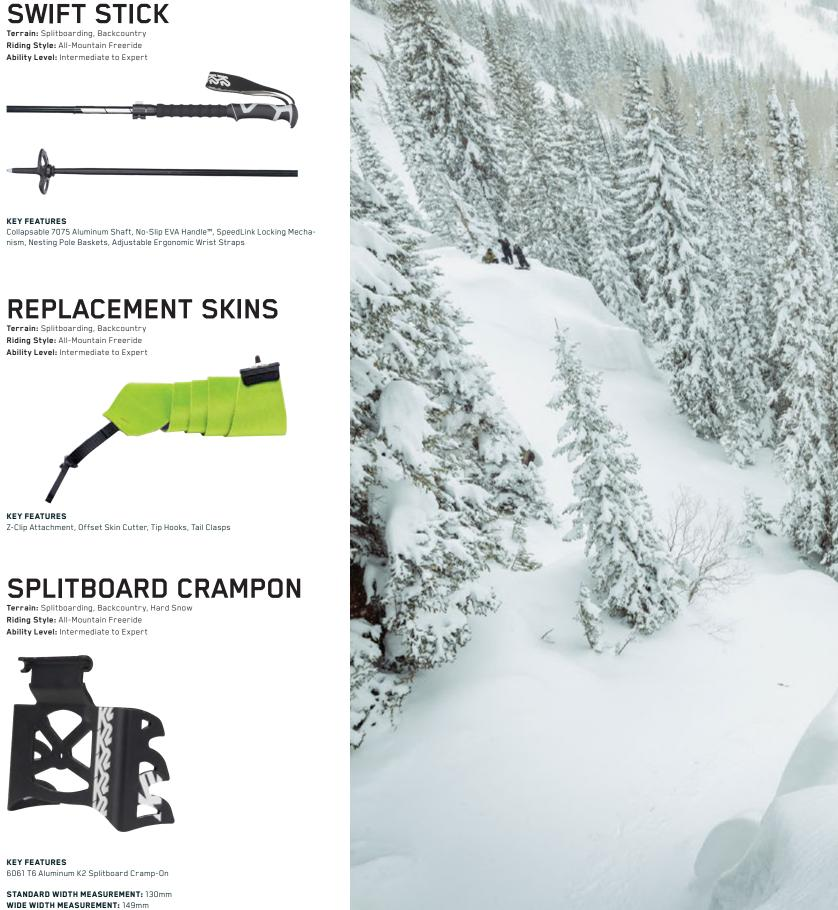
Veneer Core - Strong and stable. Horizontally laminated veneer, just like the old days Extruded 2000 Base - Durable, fast, and resilient without the need for extra maintenance.

KEY FEATURES

Directional Rocker Profile, Veneer Core, Traction Pad, Paracord Leash, Extruded 2000 Base



SIZE CM	EFF. EDGE CM	TIP/WAIST/TAIL	SIDECUT M	STANCE IN	SETACK IN	0	WT RANGE KG
120	86	29.0-24.2-24.5	9.00	NA	NA	70-190+	32-86+
136	98	30.2-25.0-25.7	9.00	NA	NA	90-220+	40-100+



KEY FEATURES


Riding Style: All-Mountain Freeride


Ability Level: Intermediate to Expert



KEY FEATURES 6061 T6 Aluminum K2 Splitboard Cramp-On

STANDARD WIDTH MEASUREMENT: 130mm WIDE WIDTH MEASUREMENT: 149mm





Ability Level: Beginner to Advanced

Aspen Core - Single species wood core provides consistent flex pattern, durability, and snap. Biax Fiberglass - A lightweight fiberglass weave at 0 °and 90° provide consistent, smooth flex. Catch-Free™ Tune - Beveled contact points deliver confidence to link turns from day one. Extruded 2000 Base - Durable, fast, and resilient without the need for extra maintenance.

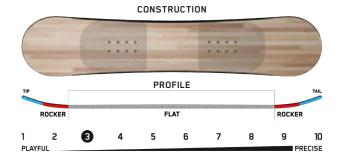
KEY FEATURES

VANDAL

Riding Style: All-Mountain

Terrain: Powder, Groomers, Resort

Twin Rocker Profile, Aspen Core, Biax Glass, Extruded 2000 Base, Catch-Free™ Tune, 4x4 Inserts



SIZE CM	EFF. EDGE CM	TIP/WAIST/TAIL	SIDECUT M	STANCE IN	SETACK IN	WT RANGE LB	WT RANGE KG
132	102	27.1-23.1-27.1	6.20	17"	CENTERED	<120	<55
137	107	27.5-23.4-27.5	6.60	18"	CENTERED	<130	<60
142	112	28.0-23.7-28.0	7.00	19"	CENTERED	<130	<60
145W	114	29.1-24.7-29.1	7.20	20"	CENTERED	<150	<68
148W	117	29.4-25.0-29.4	7.40	20"	CENTERED	<160	<73

K2 SNOWBOARDING | 2024/2025

KANDI

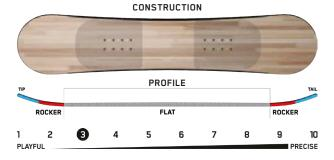
Terrain: Powder, Groomers, Resort Riding Style: All-Mountain Ability Level: Beginner to Advanced



Aspen Core - Single species wood core provides consistent flex pattern, durability, and snap. Biax Fiberglass - A lightweight fiberglass weave at 0 °and 90° provide consistent, smooth flex. Catch-Free™ Tune - Beveled contact points deliver confidence to link turns from day one. Extruded 2000 Base - Durable, fast, and resilient without the need for extra maintenance.

KEY FEATURES

Twin Rocker Profile, Aspen Core, Biax Glass, Extruded 2000 Base, Catch-Free™ Tune, 4x4 Inserts



SIZE CM	EFF. EDGE CM	TIP/WAIST/TAIL	SIDECUT M	STANCE IN	SETACK IN	WT RANGE LB	WT RANGE KG
129	96	25.6-22.4-25.5	7.00	15"	CENTERED	<120	<55
134	101	26.1-22.6-26.0	7.20	16"	CENTERED	<130	<60
137	109	26.8-22.9-26.7	7.30	17"	CENTERED	<130	<60
141	111	27.2-23.2-27.1	7.50	18"	CENTERED	<150	<68

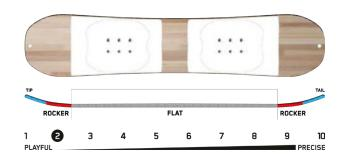
LIL KAT Terrain: Powder, Groomers, Resort Riding Style: All-Mountain Ability Level: Beginner to Advanced



Aspen Core - Single species wood core provides consistent flex pattern, durability, and snap. Biax Fiberglass - A lightweight fiberglass weave at 0 °and 90° provide consistent, smooth flex. Catch-Free™ Tune - Beveled contact points deliver confidence to link turns from day one. Extruded 2000 Base - Durable, fast, and resilient without the need for extra maintenance.

KEY FEATURES

Twin Rocker Profile, Aspen Core, Biax Glass, Extruded 2000 Base, Catch-Free™ Tune, 4x4 Inserts



SIZE CM	EFF. EDGE CM	TIP/WAIST/TAIL	SIDECUT M	STANCE IN	SETACK IN	WT RANGE LB	WT RANGE KG
75	56	20.0-18.0-20.0	6.50	12"	CENTERED	<90	<40
90	68	20.2-18.0-20.2	7.10	13"	CENTERED	<100	<45
100	75	21.9-19.0-21.9	7.50	14"	CENTERED	<110	<50
110	83	23.0-20.0-23.0	7.90	16"	CENTERED	<120	<55
120	90	24.8-21.5-24.8	8.50	16"	CENTERED	<120	<55

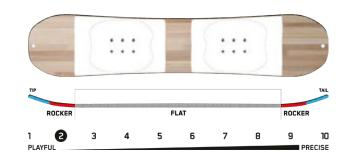
LIL MINI Terrain: Powder, Groomers, Resort Riding Style: All-Mountain Ability Level: Beginner to Advanced




Aspen Core - Single species wood core provides consistent flex pattern, durability, and snap. Biax Fiberglass - A lightweight fiberglass weave at 0 °and 90° provide consistent, smooth flex. Catch-Free™ Tune - Beveled contact points deliver confidence to link turns from day one. Extruded 2000 Base - Durable, fast, and resilient without the need for extra maintenance.

KEY FEATURES

Twin Rocker Profile, Aspen Core, Biax Glass, Extruded 2000 Base, Catch-Free™ Tune, 4x4 Inserts



SIZE CM	EFF. EDGE CM	TIP/WAIST/TAIL	SIDECUT M	STANCE IN	SETACK IN	WT RANGE LB	WT RANGE KG
75	56	20.0-18.0-20.0	6.50	12"	CENTERED	<90	<40
90	68	20.2-18.0-20.2	7.10	13"	CENTERED	<100	<45
100	75	21.9-19.0-21.9	7.50	14"	CENTERED	<110	<50
110	83	23.0-20.0-23.0	7.90	16"	CENTERED	<120	<55
120	90	24.8-21.5-24.8	8.50	16"	CENTERED	<120	<55
130	98	26.5-23.0-26.5	9.10	17"	CENTERED	<130	<60



WOMEN'S BINDINGS

PATH Terrain: Powder, Groomers, Sidecountry, Resort Riding Style: All-Mountain Freeride Ability Level: Intermediate to Expert



BLACK



DEEP BLUE

KEY FEATURES

Module Chassis, FR1 Highback, Ankle Strap, Toe Strap. ThisGrips™ Basepad, 3° Canted Harshmellow™ Sugarcane EVA Footbed w/ Pods, MultiMount™ Ankle Strap Mount Points, Forward Lean Block



SIZES: SMALL: US WOMEN (5 - 9) MEDIUM: US WOMEN (7 - 11)

K2 SNOWBOARDING | 2024/2025



Terrain: Park, Groomers, Side Hits, Resort Riding Style: All-Mountain Freestyle Ability Level: Intermediate to Expert



WHITE/GREY



BLACK

KEY FEATURES

Module Chassis, AM1 Highback, Ankle Strap, Toe Strap. ThisGrips™ Basepad, 3° Canted Harshmellow™ Sugarcane EVA Footbed w/ Pods, MultiMount™ Ankle Strap Mount Points, Forward Lean Block



SIZES: SMALL: US WOMEN (5 - 9) MEDIUM: US WOMEN (7 - 11)

NETWORK

Terrain: Park, Groomers, Side Hits, Resort Riding Style: All-Mountain Freestyle Ability Level: Intermediate to Advanced



PRINT SHOP



BLACK

MOSS / KENNEDI DECK

KEY FEATURES

Module Chassis, Team Highback, Ankle Strap, Toe Strap. ThisGrips™ Basepad, 3° Canted Sugarcane EVA Footbed w/ Pods, MultiMount™ Ankle Strap Mount Points, Forward Lean Block



SIZES: SMALL: US WOMEN (5 - 9) MEDIUM: US WOMEN (7 - 11)

MERIDIAN

Terrain: Park, Groomers, Side Hits, Resort Riding Style: All-Mountain Ability Level: Intermediate to Advanced



FOREVERGREEN



BLACK C/O

KEY FEATURES

TriPod™ Chassis, 3° Canted Footbed, StraightUp Tweakback™ Highback, Bender™ Ankle Strap, Perfect Fit™2.0 Toe Strap, 100% Tool-Less Adjustment

PINK

1	2	3	4	6	6	7	8	9	10
PLAY	FUL							P	RECISE

SIZES: SMALL: US WOMEN (3 - 6) MEDIUM: US WOMEN (6 - 10)





BLACK C/O



DEEP BLUE

KEY FEATURES A-Line™ Chassis, 3° Canted Footbed, AT Polycarbonate Highback, Custom Caddi™ Ankle Strap, Perfect Fit™ Toe Strap, 100% Tool-Less Adjustment

1 2 3 4 5 6 7 8 9 10 PLAYFUL PRECISE

SIZES: SMALL: US WOMEN (3 - 6) MEDIUM: US WOMEN (6 - 10) LARGE: US WOMEN (9+)

K2 SNOWBOARDING | 2024/2025




FAR OUT Terrain: Splitboarding, Backcountry Riding Style: All-Mountain Freeride Ability Level: Intermediate to Expert



BLACK C/O

SPLITBOARD BINDINGS



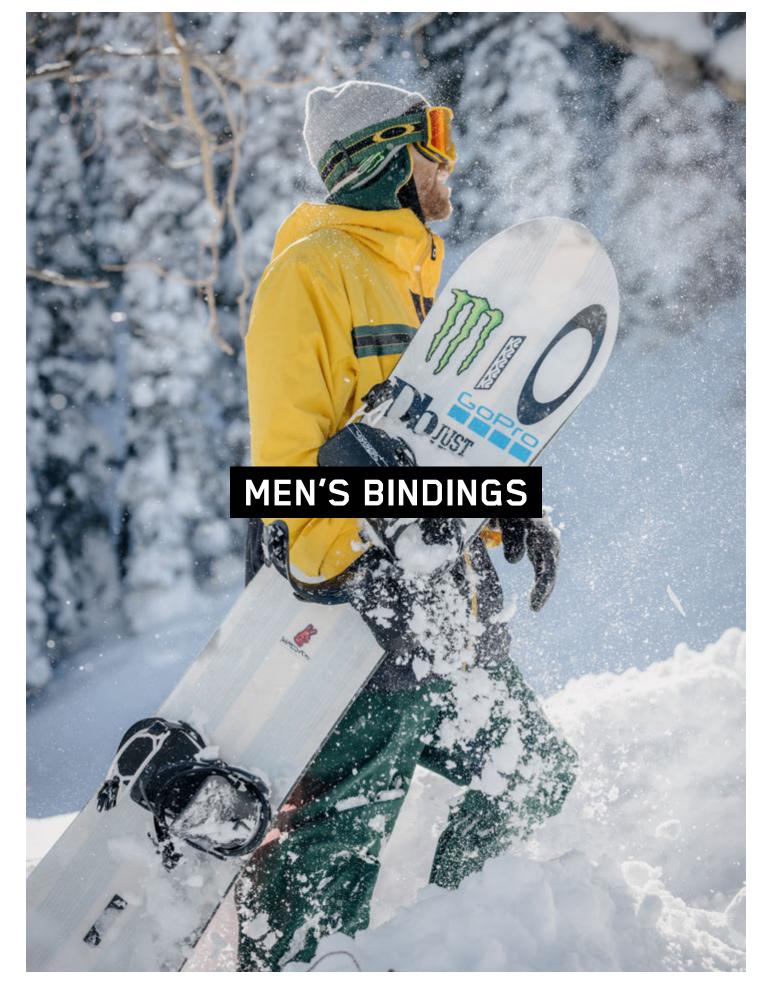
KEY FEATURES

Aluminum K2 Splitboard-Specific Chassis, Pinless Speed-Rail Mounting System, Forward Lean Adjustmentwith Touring Mode, Sender™ Anklestrap, Perfect-Fit™ 2.0 Toe Strap, One-Tool Adjustment



SIZES: SMALL- US MEN (4-8) MEDIUM - US MEN (6-10) LARGE US MEN (10+)





PROGRAM

Terrain: Powder, Groomers, Sidecountry, Resort Riding Style: All-Mountain Freeride Ability Level: Intermediate to Expert



BLACK



DEEP BLUE / SAGE KOTSENBURG

KEY FEATURES

Module Chassis, FR1 Highback, Ankle Strap, Toe Strap. ThisGrips™ Basepad, 3° Canted Harshmellow™ Sugarcane EVA Footbed w/ Pods, MultiMount™ Ankle Strap Mount Points, Forward Lean Block

1	2	3	4	5	6	7	8	9	10
PLAYFU								PR	ECISE

SIZES: MEDIUM: US MEN (6 - 10) LARGE: US MEN (10 - 15)

K2 SNOWBOARDING | 2024/2025



Terrain: Park, Groomers, Side Hits, Resort Riding Style: All-Mountain Freestyle Ability Level: Intermediate to Expert



RISOGRAPH



BLACK

PRINT SHOP

KEY FEATURES

Module Chassis, AM1 Highback, Ankle Strap, Toe Strap. ThisGrips™ Basepad, 3° Canted Harshmellow™ Sugarcane EVA Footbed w/ Pods, MultiMount™ Ankle Strap Mount Points, Forward Lean Block

1	2	3	4	5	6	7	8	9	10
PLAYFU	L							P	RECISE

SIZES: MEDIUM: US MEN (6 - 10) LARGE: US MEN (10 - 15)

BOND

Terrain: Park, Groomers, Side Hits, Resort Riding Style: All-Mountain Freestyle Ability Level: Intermediate to Advanced



CREAM / PARKER SZUMOWSKI




BROWN

BLACK

GREY

KEY FEATURES

Module Chassis, Team Highback, Ankle Strap, Toe Strap. ThisGrips™ Basepad, 3° Canted Sugarcane EVA Footbed w/ Pods, MultiMount™ Ankle Strap Mount Points, Forward Lean Block



MEDIUM: US MEN (6 - 10) LARGE: US MEN (10 - 15)

FORMULA Terrain: Park, Groomers, Sidecountry, Resort Riding Style: All-Mountain Freestyle

Ability Level: Intermediate to Advanced



BRICK



BLACK C/O

PINK / JAKE KUZYK

KEY FEATURES

GF ProFusion™ Chassis, 3° Canted Footbed, AT Nylon Highback, Custom Caddi™ Ankle Strap with Neoprene, Perfect Fit™2.0 Toe Strap, 100% Tool-Less Adjustment

1	2	3	4	5	6	7	8	9	10
FLAT	FUL				-			P	RECISE

SIZES: MEDIUM: US MEN (5 - 9) LARGE: US MEN (8 - 12) X-LARGE: US MEN (11+)

INDY Terrain: Powder, Groomers, Resort Riding Style: All-Mountain Ability Level: Beginner to Intermediate



GREY



BLACK C/O

DEEP BLUE

KEY FEATURES

PC ProFusion™Chassis, 3° Canted Footbed, AT Nylon Highback, Custom Caddi™ Ankle Strap, Perfect Fit™ Toe Strap, 100% Tool-Less Adjustment

1	2	3	4	5	6	7	8	9	10
PLAY	FUL								RECISE

SIZES: MEDIUM: US MEN (5 - 9) LARGE: US MEN (8 - 12) X-LARGE: US MEN (11+)

K2 SNOWBOARDING | 2024/2025



BLACK C/O



MOSS

KEY FEATURES

PC ProFusion™ Chassis, 3° Canted Footbed, AT PC Highback, P.I. Ankle Strap, Perfect Fit™ Toe Strap, 100% Tool-Less Adjustment



SIZES: SMALL: US MEN (4-7.5) MEDIUM: US MEN (8-10.5) LARGE: US MEN (11+)



YOU+H Terrain: Powder, Park, Groomers, Resort Riding Style: All-Mountain Ability Level: Beginnner to Advanced



BLACK C/O



GREY

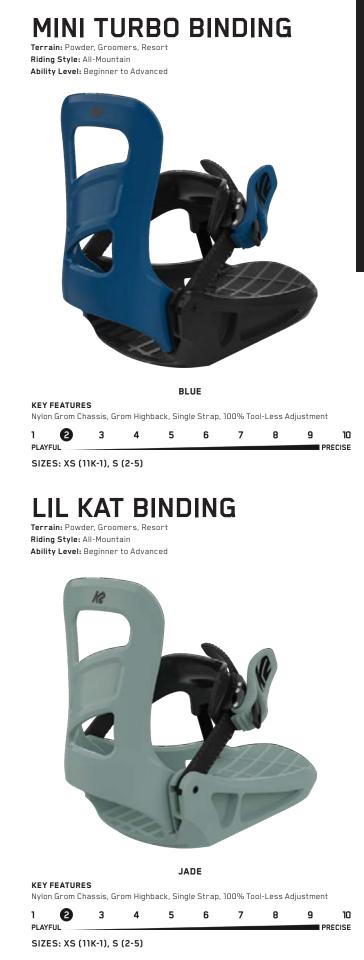
KEY FEATURES

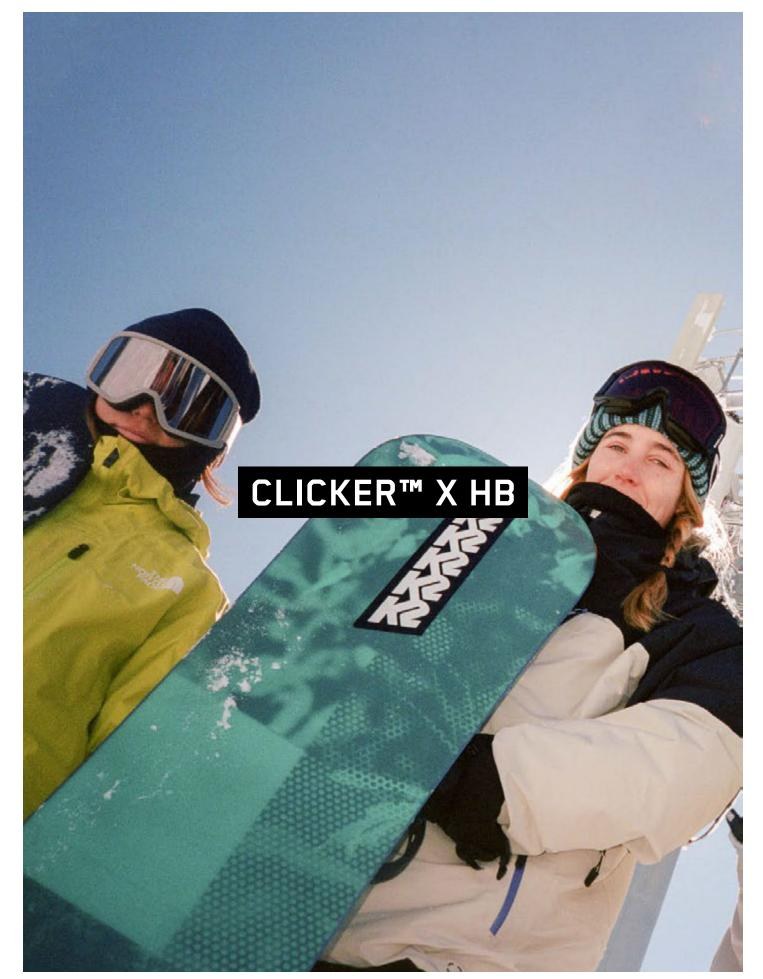
ProFusion™ Chassis™, Groms Tweakback™, Tool-Less Bender™ Ankle Strap, Perfect Fit™ Toe Strap, 100% Tool-Less Adjustment



SIZES: MEDIUM: US MEN (5-9)

K2 SNOWBOARDING | 2024/2025







BLACK

CLICKER™ X HB

Terrain: Powder, Groomers, Sidecountry, Resort

Riding Style: All-Mountain Freeride


Ability Level: Intermediate to Expert



TRAIL

KEY FEATURES

GF Nylon Clicker™ X HB Chassis, 3° Canted Chassis, Full Coverage EVA Footbed, GF Nylon AT Clicker™ X HB Highback, 6061-T6 Adjustable Aluminum Heelcup, Tool-Less Forward Lean Adjustment, One-Tool Adjustment



SIZES: MEDIUM: US MEN (7 - 9.5) LARGE: US MEN (10 - 13)

K2 SNOWBOARDING | 2024/2025





KAMAS X HB Terrain: Powder, Groomers, Sidecountry, Resort Riding Style: All-Mountain Freeride Ability Level: Intermediate to Expert



BLACK

KEY FEATURES

H4/M3 Focus BOA® Fit System, Rubber Reinforced Flex Zone Upper with Endo™ 2.0, Intuition® Pro Foam 3D Liner with SpaceHeater™, Conda™ Liner Lacing with BOA®, Harshmellow™ Pro Footbed, Clicker™ X Outsole



SIZES: US MEN 6 - 13 (1/2 SIZES 6.5 - 11.5)

ECO FEATURES S'Café™ Coffee Mesh Liner 80% Recycled. FSC® Certified Carboard Packaging 99% Recycled Packaging Paper

MAYSIS X HB

Terrain: Powder, Groomers, Sidecountry, Resort Riding Style: All-Mountain Freeride Ability Level: Intermediate to Advanced




BLACK



DEEP BLUE

KEY FEATURES

H4 Coiler BOA® Fit System, Rubber Reinforced Articulating Cuff Upper with Endo™ 2.0, Intuition® Control Foam 3D Liner, Conda™ Liner Lacing with BOA®, Harshmellow™ Plus Footbed, Clicker™ X Outsole



SIZES: US MEN 7 - 13 (1/2 SIZES 7.5 - 11.5)

ECO FEATURES

S'Café™ Coffee Mesh Liner 80% Recycled. FSC® Certified Carboard Packaging 99% Recycled Packaging Paper

K2 SNOWBOARDING | 2024/2025



BLACK

KEY FEATURES

H4 Coiler BOA® Fit System, Rubber Reinforced Articulating Cuff Upper with Endo™ 2.0, Intuition® Control Foam 3D Liner, Conda™ Liner Lacing with BOA®, Harshmellow™ Plus Footbed, Clicker™ X Outsole

1	2	3	4	5	6	7	8	9	10
PLAY								P	RECISE

SIZES: US MEN 7 - 13 (1/2 SIZES 7.5 - 11.5)

ECO FEATURES

S'Café™ Coffee Mesh Liner 80% Recycled. FSC® Certified Carboard Packaging 99% Recycled Packaging Paper



Riding Style: All-Mountain Freestyle Ability Level: Intermediate to Expert



BLACK



GREY

KEY FEATURES

H4/M3 Focus BOA® Fit System, Articulating Cuff Upper with HDR Premium Synthetics, Intuition® Control Foam 3D Liner, 3-Point Harness Liner Lacing, Harshmellow™ Footbed, Clicker™ X Outsole



SIZES: US MEN 7 - 13 (1/2 SIZES 7.5 - 11.5)

ECO FEATURES S'Café™ Coffee Mesh Liner 80% Recycled. FSC® Certified Carboard Packaging 99% Recycled Packaging Paper

KINSLEY X HB Terrain: Park, Groomers, Side Hits, Resort Riding Style: All-Mountain Freestyle Ability Level: Intermediate to Expert



BLACK

KEY FEATURES


H4/M3 Focus BOA® Fit System, Articulating Cuff Upper with HDR Premium Synthetics, Intuition® Control Foam 3D Liner, 3-Point Harness Liner Lacing, Harshmellow™ Footbed, Clicker™ X Outsole



SIZES: US WOMEN 5 - 11 (1/2 SIZES 5.5 - 9.5

ECO FEATURES

S'Café™ Coffee Mesh Liner 80% Recycled. FSC® Certified Carboard Packaging 99% Recycled Packaging Paper





FORMAT

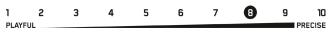
Terrain: Powder, Groomers, Sidecountry, Resort Riding Style: All-Mountain Freeride Ability Level: Intermediate to Expert



BLACK C/O

KEY FEATURES

H4/M3 Focus BOA® Fit System with TX3 Lacing, S'Cafe™ Coffee Mesh, Articulating Cuff Upper with HDR Premium Synthetics and Endo™ 2.0, Intuition® Pro Foam 3D Liner with SpaceHeater™, 3-Point Harness Liner Lacing, Harshmellow™ Pro Footbed, Vibram® V5 Outsole with Harshmellow"



SIZES: US WOMEN 5 - 11 (1/2 SIZES 5.5 - 9.5)

ECO FEATURES

S'Café™ Coffee Mesh Liner Eco-Harshmellow Insole Vibram® EcoStep 80% Recycled. FSC® Certified Carboard Packaging 99% Recycled Packaging Paper

K2 SNOWBOARDING | 2024/2025



Terrain: Powder, Groomers, Sidecountry, Resort Riding Style: All-Mountain Freeride Ability Level: Intermediate to Expert



BLACK



DEEP BLUE / LORANNE SMANS

KEY FEATURES

H4/M3 Focus BOA® Fit System with TX3 Lacing, Articulating Cuff Upper with HDR Premium Synthetics, Endo™ 2.0 Heel Counter, Reinforced Rubber Toe Cap, Intuition® Control Foam 3D Liner, 3-Point Harness Liner, This Grips! Premium Rubber Outsole w/ Harshmellow™, S'Cafe™ Coffee Mesh, Harshmellow™ Plus Footbed



PAGE 55

TRANCE WIDE

Terrain: Powder, Groomers, Sidecountry, Resor Riding Style: All-Mountain Freeride Ability Level: Intermediate to Expert



BLACK

CONTOUR

Terrain: Powder, Groomers, Sidecountry, Resort Riding Style: All-Mountain Ability Level: Intermediate to Advanced



PRINT SHOP




BLACK



KEY FEATURES

H4 BOA® Fit System with TX3 Lacing, Flex Zone Upper, Intuition® Control Foam 3D Liner, Conda™ with BOA® Liner Lacing, S'Cafe™ Coffee Mesh, Harshmellow™ Plus Footbed, This Grips! Premium Rubber Outsole with Harshmellow[†]



SIZES: BLACK: US WOMEN 5 - 11 (1/2 SIZES 5.5 - 9.5) PRINT SHOP: US WOMEN 5 - 10 (1/2 SIZES 5.5 - 9.5) PURPLE HAZE: US WOMEN 5 - 10 (1/2 SIZES 5.5 - 9.5)

ECO FEATURES

S'Café™ Coffee Mesh Liner Vibram® EcoStep 80% Recycled. FSC® Certified Carboard Packaging 99% Recycled Packaging Paper

KINSLEY Terrain: Park, Groomers, Side Hits, Resort

Riding Style: All-Mountain Freestyle Ability Level: Intermediate to Advanced



TRAIL




BLACK

PSYCH

KEY FEATURES

H4/M3 Focus BOA® Fit System with TX3 Lacing, Articulating Cuff Upper with HDR Premium Synthetics, Intuition® Control Foam 3D Liner, 3-Point Harness Liner Lacing, Harshmellow™ Footbed, This Grips! Premium Rubber Outsole, Harshmellow™



SIZES: BLACK: US WOMEN 5 - 11 (1/2 SIZES 5.5 - 9.5) TRAIL: US WOMEN 5 - 10 (1/2 SIZES 5.5 - 9.5) PSYCH: US WOMEN 5 - 10 (1/2 SIZES 5.5 - 9.5)

ECO FEATURES

S'Café™ Coffee Mesh Liner Vibram® EcoStep 80% Recycled. FSC® Certified Carboard Packaging 99% Recycled Packaging Paper

KEY FEATURES

H4/M3 Focus BOA® Fit System with TX3 Lacing, Articulating Cuff Upper with HDR Premium Synthetics, Endo™ 2.0 Heel Counter, Reinforced Rubber Toe Cap, Intuition® Control Foam 3D Liner, 3-Point Harness Liner, This Grips! Premium Rubber Outsole w/ Harshmellow™, S'Cafe™ Coffee Mesh, Harshmellow™ Plus Footbed



SIZES: BLACK: US WOMEN 5 - 11 (1/2 SIZES 5.5 - 9.5)

ECO FEATURES

S'Café™ Coffee Mesh Liner Vibram® EcoStep 80% Recycled. FSC® Certified Carboard Packaging 99% Recycled Packaging Paper

K2 SNOWBOARDING | 2024/2025



Terrain: Park, Groomers, Side Hits, Resort Riding Style: Freestyle Ability Level: Intermediate to Expert



LIGHT GREY



Traditional Lacing, Articulating Cuff Upper, Intuition® Comfort Foam 3D Liner, Conda™ with BOA® Liner Lacing, Harshmellow™ Footbed, RollSole™ Outsole



SIZES: US WOMEN 5 - 11 (1/2 SIZES 5.5 - 9.5)

ECO FEATURES 80% Recycled. FSC® Certified Carboard Packaging 99% Recycled Packaging Paper

HAVEN Terrain: Powder, Groomers, Resort Riding Style: All-Mountain Ability Level: Beginnner to Intermediate



CREAM





BLACK C/O

DEEP BLUE

KEY FEATURES

H4 BOA® Fit System, Flex Zone Upper, Intuition® Comfort Foam 3D Liner, Fast-In Liner Lacing System, Harshmellow™ Footbed, Rubber Light Outsole with Harshmellow™



SIZES: BLACK: US WOMEN 5 - 11 (1/2 SIZES 5.5 - 9.5) CREAM: US WOMEN 5 - 10 (1/2 SIZES 5.5 - 9.5) DEEP BLUE: US WOMEN 5 - 10 (1/2 SIZES 5.5 - 9.5)

ECO FEATURES

80% Recycled. FSC® Certified Carboard Packaging 99% Recycled Packaging Paper

BENES Terrain: Powder, Groomers, Resort Riding Style: All-Mountain Ability Level: Beginnner to Intermediate



BLACK C/O

KEY FEATURES

H4 Coiler BOA® Fit System, Articulating Cuff Upper, Intuition® Comfort Foam 3D Liner, Fast-In Liner Lacing System, Harshmellow™ Footbed, PhyLight™ Outsole



SIZES: US WOMEN 5 - 11 (1/2 SIZES 5.5 - 9.5)

ECO FEATURES 80% Recycled. FSC® Certified Carboard Packaging 99% Recycled Packaging Paper






BLACK C/O

KEY FEATURES

H4 BOA® Fit System, Flex Zone Upper, Comfort Foam EVA Liner, Fast-In Liner Lacing System, Harshmellow™ Footbed, Rubber Lite Outsole



SIZES: US WOMEN 5 - 10 (1/2 SIZES 6 - 8.5)

ECO FEATURES 80% Recycled. FSC® Certified Carboard Packaging 99% Recycled Packaging Paper





TARO TAMAI LS Terrain: Powder, Groomers, Sidecountry, Resort

Riding Style: All-Mountain Freestyle Ability Level: Intermediate to Expert



BROWN

KEY FEATURES

H4 Focus BOA® Fit System with TX3 Lacing, Removable 3-Point Harness Liner Lacing, 6+3 Last, Full Grain Leather Upper with Flex Zone Panel, Intuition® Pro Foam 3D Liner with SpaceHeater™, Harshmellow™ Pro Footbed, Vibram® RollSole with Harshmellow™, S'Café™ Coffee Mesh



SIZES: US MEN 4 - 12

ECO FEATURES

S'Café™ Coffee Mesh Liner Eco-Harshmellow Midsole Vibram® EcoStep 80% Recycled. FSC® Certified Carboard Packaging 99% Recycled Packaging Paper

K2 SNOWBOARDING | 2024/2025



10

PRECISE

WAIVE Terrain: Splitboarding, Backcountry

Riding Style: All-Mountain Freeride Ability Level: Intermediate to Expert



BLACK

ASPECT Terrain: Splitboarding, Backcountry Riding Style: All-Mountain Freeride Ability Level: Intermediate to Expert



BLACK

THRAXIS

Terrain: Powder, Groomers, Sidecountry, Resort Riding Style: All-Mountain Freeride Ability Level: Intermediate to Expert



BLACK

KEY FEATURES

Traditional Lacing w/Synthetic Lace Cover, Walk Mode powered by H4 Coiler BOA® Fit System, Infinity Strap, Intuition® Pro Foam 3D Liner w∕ SpaceHeater™, Rubber Reinforced Toe Cap, Endo™ 2.0, S'Cafe™ Coffee Mesh, Harshmellow™ Pro Insole, Vibram® V5 Outsole w/Harshmellow™



SIZES: US MEN 5 - 13 (1/2 SIZES 5.5 - 11.5)

ECO FEATURES

S'Café™ Coffee Mesh Liner Eco-Harshmellow Insole Eco-Harshmellow Midsole Vibram® EcoStep 80% Recycled. FSC® Certified Carboard Packaging 99% Recycled Packaging Paper

KEY FEATURES

H4 Coiler BOA® Fit System, Articulating Cuff Upper, Intuition® Comfort Foam 3D Liner, Fast-In Liner Lacing System, Harshmellow™ Footbed, PhyLight™ Outsole



SIZES: US WOMEN 5 - 11 (1/2 SIZES 5.5 - 9.5)

ECO FEATURES S'Café™ Coffee Mesh Liner Eco-Harshmellow Insole Eco-Harshmellow Midsole 80% Recycled. FSC® Certified Carboard Packaging 99% Recycled Packaging Paper

KEY FEATURES

H4 Focus BOA® Fit System with TX3 Lacing, Rubber Reinforced Flex Zone Upper with Endo™ 2.0, Intuition® Pro Foam, 3D Liner with SpaceHeater™, Conda™ with BOA® Liner Lacing, S'Cafe™ Coffee Mesh, Harshmellow™ Pro Footbed, Vibram® V5 Outsole with Harshmellow¹



SIZES: US MEN 4 - 13 (1/2 SIZES 4.5 - 11.5)

ECO FEATURES

S'Café™ Coffee Mesh Liner Eco-Harshmellow Insole Eco-Harshmellow Midsole 80% Recycled. FSC® Certified Carboard Packaging 99% Recycled Packaging Paper

K2 SNOWBOARDING | 2024/2025



Terrain: Powder, Groomers, Sidecountry, Resort Riding Style: All-Mountain Freeride Ability Level: Intermediate to Expert



BLACK

KEY FEATURES

H4 Coiler BOA® Fit System, Rubber Reinforced Toe Box, Articulating Cuff Upper, Endo™ 2.0 Heel Counter, Intuition® Pro Foam 3D Liner with SpaceHeater™, Conda™ with BOA® Liner Lacing, S'Cafe™ Coffee Mesh, Harshmellow™ Pro Footbed, Vibram® V5 Outsole with Harshmellow™

1	2	3	4	5	6	7	8	9	10
PLAYFU								P	RECISE

SIZES: US MEN 6 - 13 (1/2 SIZES 7.5 - 11.5)

ECO FEATURES S'Café™ Coffee Mesh Liner Eco-Harshmellow Insole Eco-Harshmellow Midsole 80% Recycled. FSC® Certified Carboard Packaging 99% Recycled Packaging Paper

ORTON SAGE KOTSENBURG SIGNATURE MODEL

Terrain: Powder, Groomers, Sidecountry, Resort Riding Style: All-Mountain Freeride Ability Level: Intermediate to Expert



BLACK



DEEP BLUE

KEY FEATURES

H4/M3 Focus BOA® Fit System with TX3 Lacing, Articulating Cuff Upper with HDR Premium Synthetics and Endo™ 2.0, Intuition® Pro Foam 3D Liner with Space-Heater™, 3-Point Harness Liner Lacing, Harshmellow™ Pro Footbed, Vibram® V5 Outsole with Harshmellow™, S'Cafe™ Coffee Mesh



SIZES: US MEN 7 - 13 (1/2 SIZES 7.5 - 11.5)

ECO FEATURES

S'Café™ Coffee Mesh Liner Eco-Harshmellow Insole Eco-Harshmellow Midsole Vibram® EcoStep 80% Recycled. FSC® Certified Carboard Packaging 99% Recycled Packaging Paper

EVASION CURTIS CISZEK SIGNATURE MODEL

Terrain: Powder, Groomers, Sidecountry, Resort Riding Style: All-Mountain Freestyle Ability Level: Intermediate to Expert



PINE

KEY FEATURES

Traditional Lacing, Rubber Reinforced ASYM Articulating Cuff Upper with Endo™ 2.0, Conda™ with BOA® Liner Lacing, Intuition® Pro Foam 3D Liner, Harshmellow™ Plus Footbed, This Grips™ Premium Freestyle Outsole w/ Harshmellow™, Infinity Strap, NO-SNOW Lace Cover



SIZES: US MEN 7 - 35 (1/2 SIZES 5.5 - 11.5)

ECO FEATURES S'Café™ Coffee Mesh Liner Eco-Harshmellow Insole Eco-Harshmellow Midsole 80% Recycled. FSC® Certified Carboard Packaging 99% Recycled Packaging Paper

BOUNDARY

Terrain: Park, Groomers, Sidecountry, Resort Riding Style: All-Mountain Freestyle Ability Level: Intermediate to Advanced



GREY



BLACK

PINE

KEY FEATURES

H4/M3 Focus BOA® Fit System with TX3 Lacing, Articulating Cuff Upper with HDR Premium Synthetics, Intuition® Control Foam 3D Liner, 3-Point Harness Liner Lacing, Harshmellow™ Plus Footbed, This Grips! Premium Rubber Outsole



SIZES: US MEN 7 - 13 (1/2 SIZES 7.5 - 11.5)

ECO FEATURES

80% Recycled. FSC® Certified Carboard Packaging 99% Recycled Packaging Paper

K2 SNOWBOARDING | 2024/2025



HANFORD

Terrain: Powder, Groomers, Sidecountry, Resort Riding Style: All-Mountain Freeride Ability Level: Intermediate to Expert



FOREVERGREEN



BLACK

GREY

KEY FEATURES

H4/M3 Focus BOA® Fit System with TX3 Lacing, Articulating Cuff Upper with HDR Premium Synthetics, Endo™ 2.0 Heel Counter, Reinforced Rubber Toe Cap, Intuition® Control Foam 3D Liner, 3-Point Harness Liner, This Grips! Premium Rubber Outsole w/ Harshmellow™, S'Cafe™ Coffee Mesh, Harshmellow™ Plus Footbed



SIZES: BLACK: US MEN 6 - 15 (1/2 SIZES 6.5 - 11.5) GREY: US MEN 7 - 13 (1/2 SIZES 7.5 - 11.5) FOREVERGREEN: US MEN 7 - 13 (1/2 SIZES 7.5 - 11.5)

ECO FEATURES

S'Café™ Coffee Mesh Liner Eco-Harshmellow Insole Eco-Harshmellow Midsole 80% Recycled. FSC® Certified Carboard Packaging 99% Recycled Packaging Paper

HANFORD WIDE

Terrain: Powder, Groomers, Sidecountry, Resort Riding Style: All-Mountain Freeride Ability Level: Intermediate to Expert



BLACK

KEY FEATURES

H4/M3 Focus BOA® Fit System with TX3 Lacing, Articulating Cuff Upper with HDR Premium Synthetics, Endo™ 2.0 Heel Counter, Reinforced Rubber Toe Cap, Intuition® Control Foam 3D Liner, 3-Point Harness Liner, This Grips! Premium Rubber Outsole w/ Harshmellow™, S'Cafe™ Coffee Mesh, Harshmellow™ Plus Footbed



SIZES: BLACK: US MEN 6 - 15 (1/2 SIZES 6.5 - 11.5)

ECO FEATURES

S'Café™ Coffee Mesh Liner Eco-Harshmellow Insole Eco-Harshmellow Midsole 80% Recycled. FSC® Certified Carboard Packaging 99% Recycled Packaging Paper

MAYSIS

Terrain: Powder, Groomers, Sidecountry, Resort Riding Style: All-Mountain Ability Level: Intermediate to Advanced



GREY




BLACK

DEEP BLUE / DAVID DJITÉ PRINT SHOP

PSYCH

KEY FEATURES

H4 BOA® Fit System with TX3 Lacing, Rubber Reinforced Articulating Cuff Upper with Endo™ 2.0, Intuition® Control Foam 3D Liner, Conda™ with BOA® Liner Lacing, Harshmellow™ Plus Footbed, This Grips! Premium Rubber Outsole with Harshmellow™, S'Cafe™ Coffee Mesh



SIZES: BLACK: US MEN 5 - 15 (1/2 SIZES 5.5 - 11.5) GREY: US MEN 7 - 13 (1/2 SIZES 7.5 - 11.5) PRINT SHOP: US MEN 7 - 13 (1/2 SIZES 7.5 - 11.5) DEEP BLUE: US MEN 7 - 13 (1/2 SIZES 7.5 - 11.5) PSYCH: US MEN 7 - 13 (1/2 SIZES 7.5 - 11.5)

ECO FEATURES

S'Café™ Coffee Mesh Liner 80% Recycled. FSC® Certified Carboard Packaging 99% Recycled Packaging Paper

K2 SNOWBOARDING | 2024/2025



Terrain: Powder, Groomers, Sidecountry, Resort Riding Style: All-Mountain Ability Level: Intermediate to Advanced



BLACK



OVERDRAFT Terrain: Park, Groomers, Resort Riding Style: Freestyle Ability Level: Intermediate to Advanced






BLACK

KEY FEATURES

Traditional Lacing, Articulating Cuff Upper, Intuition® Comfort Foam 3D Liner, Conda™ with BOA® Liner Lacing, Harshmellow™ Footbed, This Grips™ Premium Freestyle Outsole w∕ Harshmellow™



RISOGRAPH

SIZES: BLACK: US MEN 6 - 13 (1/2 SIZES 7.5 - 11.5) BRICK: US MEN 7 - 13 (1/2 SIZES 7.5 - 11.5) RISO: US MEN 7 - 13 (1/2 SIZES 7.5 - 11.5)

ECO FEATURES

80% Recycled. FSC® Certified Carboard Packaging 99% Recycled Packaging Paper

RAIDER Terrain: Powder, Groomers, Resort Riding Style: All-Mountain Ability Level: Beginnner to Intermediate






BLACK C/O

PRINT SHOP

KEY FEATURES

H4 BOA® Fit System, Flex Zone Upper, Intuition® Comfort Foam 3D Liner, Fast-In Liner Lacing System, Harshmellow™ Footbed, RollSole Outsole



SIZES: BLACK: US MEN 6 - 15 (1/2 SIZES 7.5 - 11.5) PRINT SHOP: US MEN 7 - 13 (1/2 SIZES 7.5 - 11.5) TRAIL: US MEN 7 - 13 (1/2 SIZES 7.5 - 11.5)

ECO FEATURES 80% Recycled. FSC® Certified Carboard Packaging 99% Recycled Packaging Paper






BLACK C/O

KEY FEATURES

H4 BOA® Fit System, Articulating Cuff Upper, Intuition® Comfort Foam 3D Liner, Fast-In Liner, Lacing System, Harshmellow™ Footbed, PhyLight™ Outsole



SIZES: US MEN 6 - 15 (1/2 SIZES 7.5 - 11.5)

ECO FEATURES 80% Recycled. FSC® Certified Carboard Packaging 99% Recycled Packaging Paper

K2 SNOWBOARDING | 2024/2025



MEN'S BOOTS

BLACK C/O

KEY FEATURES

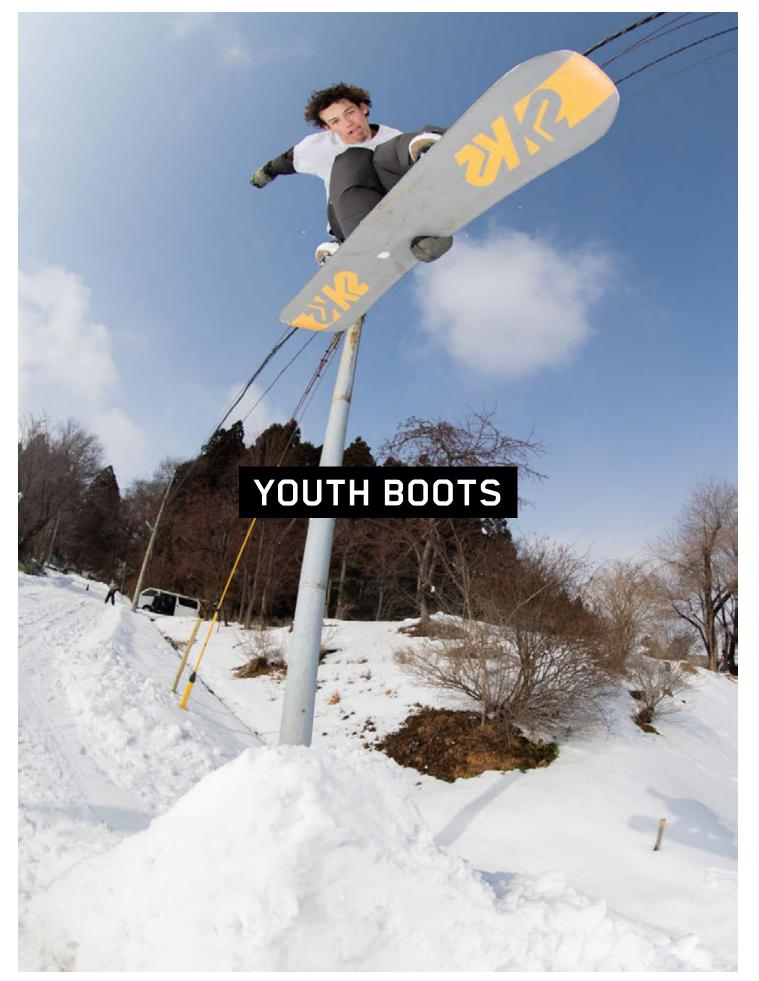
M1 BOA® Fit System, Flex Zone Upper, Comfort Foam EVA Liner, Fast-In Liner Lacing System, Harshmellow™Footbed, Rubber Light Outsole



SIZES: US MEN 6 - 14 (1/2 SIZES 8.5 - 11.5)

ECO FEATURES S'Café™ Coffee Mesh Liner Eco-Harshmellow Insole Eco-Harshmellow Midsole 80% Recycled. FSC® Certified Carboard Packaging 99% Recycled Packaging Paper

PAGE 69



YOU+H BOOT Terrain: Powder, Groomers, Resort

Riding Style: All-Mountain Ability Level: Beginner to Advanced



BLACK



FOREVERGREEN

TRAIL

KEY FEATURES

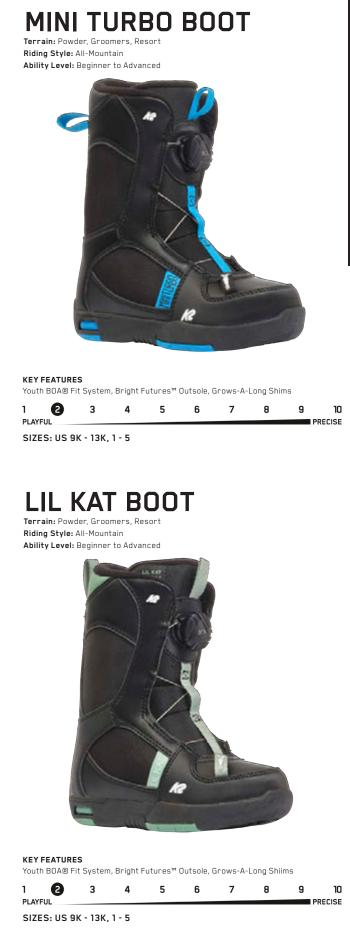
Youth BOA™ Fit System, Flex Zone Cuff Upper, Comfort Foam EVA Liner, Die Cut EVA Grows-A-Long Shims, Low Pro Outsole



SIZES: US MEN 3 - 7, US WOMEN 4 - 8

ECO FEATURES 80% Recycled. FSC® Certified Carboard Packaging 99% Recycled Packaging Paper

K2 SNOWBOARDING | 2024/2025



YOUTH BOOTS



DIVERSION MIPS

From chasing the sneaky hidden honey holes deep in the trees, to high-speed arcing on afternoon groomers, the last thing you want to worry about is protecting your most precious asset (that's your brain). Now available with an optional MIPS liner for increased protection, the Diversion rocks a low-profile design, 360 K2Dialed fit, and Dual Active Matrix venting so you'll forget that you're even wearing a helmet.

CONSTRUCTION:	Hybrid
VENTILATION:	Dual Active Matrix
LINER:	Tech Form Full Wrap
FIT SYSTEM:	360 K2dialed
WEIGHT:	550
SIZES:	S, M, L/XL
FEATURES:	MIPS, Removable Ear Pads
CERTIFICATIONS:	Snow Safety (F2040 + EN1077), Bike Safety (CPSC + EN1)

DIVERSION

From chasing the sneaky hidden honey holes deep in the trees, to high-speed arcing on afternoon groomers, the last thing you want to worry about is protecting your most precious asset (that's your brain). Now available with an optional MIPS liner for increased protection, the Diversion rocks a low-profile design, 360 K2Dialed fit, and Dual Active Matrix venting so you'll forget that you're even wearing a helmet.

CONSTRUCTION:	Hybrid
VENTILATION:	Dual Active Matrix
LINER:	Tech Form Full Wrap
FIT SYSTEM:	360 K2dialed
WEIGHT:	500
SIZES:	S, M, L/XL
FEATURES:	Baseline Audio System, Removable Ear Pads
CERTIFICATIONS:	Snow Safety (F2040 + EN1077), Bike Safety (CPSC + EN1)

ROUTE

It's the best-kept secret in the helmet game today. With integrated headlamp clips, a Boa fit system, and tons of ventilation, you've got everything you need for those allday backcountry adventures. But here's the kicker: it only weighs 320 grams. That's it. There's a reason some of the best ski mountaineers in the world choose the Route.

CONSTRUCTION:	In-Mold
VENTILATION:	Passive Channel
LINER:	Heat Sealed + Molded Ear Pads
FIT SYSTEM:	Boa FS360
WEIGHT:	320
SIZES:	S, M, L/XL
FEATURES:	PowFly Helmet Cover, Removable Goggle and Headlamp Clips, Removable Ear Pads
CERTIFICATIONS:	Snow Safety (F2040 + EN1077), Bike Safety (CPSC + EN1)

STASH

From the peak to the park and everything in between, the Stash is the freeride helmet that keeps things low-profile and discrete. No bolt-on visors or chunky ventilation sliders. It protects your head, fits great, and looks damn fine doing it. Get a Stash and push out.

CONSTRUCTION:	In-Mold
VENTILATION:	Passive Channel
LINER:	Convertible Full Wrap
FIT SYSTEM:	360 K2dialed
WEIGHT:	380
SIZES:	S, M, L/XL
FEATURES:	Magna Snap
CERTIFICATIONS:	Snow Safety (F2040 + EN1077), Bike Safety (CPSC + EN1)







PHASE MIPS

Spin in the perfect fit with the Phase helmet, now available with an optional MIPS liner for increased protection. Subtle contouring and perfectly placed Active Matrix ventilation combine for under-the-radar styling, functional fit, and supreme comfort.F3

CONSTRUCTION:	Hard-Shell
VENTILATION:	Active Matrix
LINER:	Full Wrap
FIT SYSTEM:	K2dialed
WEIGHT:	555
SIZES:	S, M, L/XL
FEATURES:	MIPS
CERTIFICATIONS:	Snow Safety (F2040 + EN1077)

PHASE PRO

Spin in the perfect fit with the Phase helmet, now available with an optional MIPS liner for increased protection. Subtle contouring and perfectly placed Active Matrix ventilation combine for under-the-radar styling, functional fit, and supreme comfort.

CONSTRUCTION:	Hard-Shell
VENTILATION:	Active Matrix
LINER:	Full Wrap
FIT SYSTEM:	K2dialed
WEIGHT:	490
SIZES:	S, M, L/XL
FEATURES:	Baseline Audio System
CERTIFICATIONS:	Snow Safety (F2040 + EN1077)

THRIVE

Spice up your cranial accessory game with the Thrive helmet. This stylish lid adds a subtle visor brim, in case you're into that sort of thing. And the best part? It's bikecertified, so it'll pull double duty from the ski hill to the city commute.

CONSTRUCTION:	Hard-Shell
VENTILATION:	Passive Channel
LINER:	Full Wrap
FIT SYSTEM:	K2dialed
WEIGHT:	500
SIZES:	S, M, L/XL
FEATURES:	N/A
CERTIFICATIONS:	Snow Safety (F2040 + EN1077), Bike Safety (CPSC + EN1)

VERDICT

Why did helmets have to get so complicated? Take a look at wonderfully uncomplicated Verdict. It's comfortable, protects your head, and won't break the bank. Boom. Simplify your life, protect your noggin, and get your hands on the Verdict.

CONSTRUCTION:	Hard-Shell
VENTILATION:	Passive Channel
LINER:	Full Wrap
FIT SYSTEM:	K2dialed
WEIGHT:	470
SIZES:	S, M, L/XL
FEATURES:	N/A
CERTIFICATIONS:	Snow Safety (F2040 + EN1077), Bike Safety (CPSC + EN1)









PAGE 74

VIRTUE MIPS

The women's-specific Virtue helmet offers the top-end features you crave with the protection you need, and is now available with an optional MIPS liner for added safety. Equipped with our 360 K2Dialed fit system and Dual Active Matrix venting, the Virtue will keep you cool - both literally and figuratively. Look good, feel good. Drop in with the Virtue.

CONSTRUCTION:	Hybrid
VENTILATION:	Dual Active Matrix
LINER:	Tech Form Full Wrap
FIT SYSTEM:	360 K2dialed
WEIGHT:	550
SIZES:	S, M
FEATURES:	MIPS, Removable Ear Pads
CERTIFICATIONS:	Snow Safety (F2040 + EN1077)

VIRTUE

BLACK

The women's-specific Virtue helmet offers the top-end features you crave with the protection you need, and is now available with an optional MIPS liner for added safety. Equipped with our 360 K2Dialed fit system and Dual Active Matrix venting, the Virtue will keep you cool - both literally and figuratively. Look good, feel good. Drop in with the Virtue.

CONSTRUCTION:	Hybrid
VENTILATION:	Dual Active Matrix
LINER:	Tech Form Full Wrap
FIT SYSTEM:	360 K2dialed
WEIGHT:	500
SIZES:	S, M
FEATURES:	Baseline Audio System, Removable Ear Pads
CERTIFICATIONS:	Snow Safety (F2040 + EN1077), Bike Safety (CPSC + EN1)

MERIDIAN

Set a course for all-mountain domination with the women's-specific Meridian helmet. With a subtle look, light weight, ample venting, and our K2Dialed fit system, this helmet will steer you through the wildest terrain with comfort and ease.

CONSTRUCTION:	In-Mold
VENTILATION:	Passive Channel
LINER:	Convertible Full Wrap
FIT SYSTEM:	360 K2dialed
WEIGHT:	380
SIZES:	S, M
FEATURES:	Magna Snap
CERTIFICATIONS:	Snow Safety (F2040 + EN1077), Bike Safety (CPSC + EN1)

EMPHASIS MIPS

Subtle branding and contouring align to create an aesthetic that is dialed and sleek. With strategically placed Active Matrix ventilation, our K2Dialed fit system, and now available with an optional MIPS liner for added protection, the women's-specific Emphasis helmet lets your shredding do the talking.

CONSTRUCTION:	Hard-Shell
VENTILATION:	Active Matrix
LINER:	Full Wrap
FIT SYSTEM:	K2dialed
WEIGHT:	555
SIZES:	S, M
FEATURES:	MIPS
CERTIFICATIONS:	Snow Safety (F2040 + EN1077)

HELMETS





EMPHASIS

Subtle branding and contouring align to create an aesthetic that is dialed and sleek. With strategically placed Active Matrix ventilation, our K2Dialed fit system, and now available with an optional MIPS liner for added protection, the women's-specific Emphasis helmet lets your shredding do the talking.

CONSTRUCTION:	Hard-Shell
VENTILATION:	Active Matrix
LINER:	Full Wrap
FIT SYSTEM:	K2dialed
WEIGHT:	490
SIZES:	S, M
FEATURES:	Baseline Audio System
CERTIFICATIONS:	Snow Safety (F2040 + EN1077)

ILLUSION

With helmet clips to keep your young one's goggles in place and a customizable K2Dialed fit system that grows with them, the Illusion helmet offers up stylish protection for the pint-sized shredder.


CONSTRUCTION:	In-Mold
VENTILATION:	Passive Channel
LINER:	Full Wrap
FIT SYSTEM:	K2dialed
WEIGHT:	368
SIZES:	XS, S
FEATURES:	N/A
CERTIFICATIONS:	Snow Safety (F2040 + EN1077)

ENTITY

Solid, safe, and certified for bike use, the Entity will help put your mind at ease when you send your little ripper out on the hill or send them off to school in the morning. Let them explore the mountain with confidence thanks to this secure and comfortable helmet.

CONSTRUCTION:	Hard-Shell
VENTILATION:	Passive Channel
LINER:	Full Wrap
FIT SYSTEM:	K2dialed
WEIGHT:	480
SIZES:	XS, S
FEATURES:	N/A
CERTIFICATIONS:	Snow Safety (F2040 + EN1077), Bike Safety (CPSC + EN1)

BAGS



UNIVERSAL SKI ROLLER BAG

Insert Fabric - Adjustable Roll Top - Ski Divider -Ski Clips - External Pockets - Soft Skate Wheels for a Smooth Roll

COLORS: Black, Sage





LUGGAGE ROLLER

100L, checked luggage travel roller, 15.7" x 29.5" x 12", internal organization, external pockets, ID tag


COLORS: Black, Sage

SKI BAG

NEED COPY

COLORS: Black, Sage

K2 SNOWBOARDING | 2024/2025



DOUBLE PADDED



carry-on size, internal organization, external pockets, ID tag

COLORS: Black, Sage



SINGLE PADDED SKI BAG

NEED COPY

COLORS: Black, Sage



GEAR DUFFLE 70L/50L/20L

end and side carry handles, shoulder strap, backpack straps, weatherproof TPU coated ripstop, compression straps

COLORS: Black, Sage, Orange





BOOT LOCKER

COLORS: Black, Coyote, Sage



BOOT BAG

NEED COPY

COLORS: Black, Sage



MOUNTAIN BACKPACK

NEED COPY

COLORS: Black, Coyote, Sage



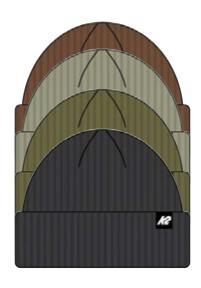
CITY BACKPACK

NEED COPY

COLORS: Black, Coyote, Sage



SOFTGOODS





100% Acrylic Cuff Beanie

COLORS: Black, Military Green, Sage, Brown





100% Acrylic POM Beanie

COLORS: Red/White/Blue, Black/White



STRIPE BEANIE

100% Acrylic


COLORS: Black, Cream, Red, Navy



K2 JACQUARD BEANIE

Short skully, no fold, 100% acrylic

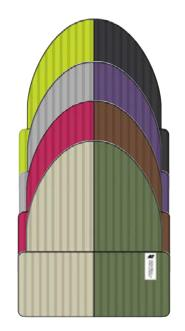
COLORS: Black, Brown, Purple, Blue





Simple fold beanie, 100% Acrylic

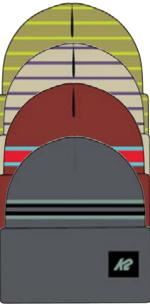
COLORS: Miltary Green, Cream, Mustard, Navy



SPLIT TONE BEANIE

2 Tone Fold Beanie, 100% Acrylic

COLORS: Cream/Military Green, Pink/Brown, Grey/Purple, Lime/Black



OMBRE

BEANIE

Simple fold colorblock beanie, 100% Acrylic

COLORS: Black, Red, Cream, Lime



PERFORMANCE FACEMASK

COLORS: Black, Multi-Color





EARFLAP BEANIE

Fleece lined earflap, braided tassles, 100% acrylic knit, 100% polyester fleece.

COLORS: Black, Military Green, Brown, Cream





COLORS: Black, Red/White/ Blue, Nordic, Purple



NECK GAITER

Made in USA (Denver, CO), recycled material, low profile, moisture wicking, light insulation

COLORS: Black, Multi-Color



UNSTRUCTURED WOOL HAT

Unstructured melton wool construction, self fabric applique, snapback closure.

COLORS: Black, Miltary Green



SNAPBACK

closure.

COLORS: Red, Navy

Mesh flipdown 5.5 panel construction,

embroidered front logo, snapback



STONEWASH SNAPBACK

Stonewash cotton twill, unstructured 6 panel construction, embroidered front logo, snapback closure.

K2

KE

COLORS: Military Green, Mustard



LOUD & PROUD HOODIE

COLORS: Black, Heather Grey, Brown, Sage



CHAIN LOGO HOODIE

COLORS: Black, Grey, Military Green, Cream



WOMEN'S CHAIN LOGO HOODIE

COLORS: Black, Brown, Sage



EMBROIDERED CREWNECK

COLORS: Black, Heather Grey



EMBROIDERED FULL ZIP HOODIE

COLORS: Black, Heather Grey



EMBROIDERED LONG SLEEVE T-SHIRT

COLORS: Black, Tan, Military Green





EMBROIDERED T-SHIRT

COLORS: Black, Heather Grey, Brown, White

LOUD & PROUD **T-SHIRT**

COLORS: Black, Charcoal, Copper, Cream, White





COLORS: Black, White





COLORS: Heather Grey, Military Green, Cream



FREERIDE SOCK

Your bestfriend in the backcountry & sidecountry.

KEY FEATURES: Padded footbed and shin, performance fit, elevated materials from chain logo, 28% Merino Wool, 5% Polypropylene, 2% Elastane

COLORS: Miltary Green, Purple, Blue, Red, Lime

Comfortable, warm, dry, & ready for the long haul. The perfect companion in the liftline, the bootpack, and is 100% ready for the aprés in the lot after a long day.

SOCK

KEY FEATURES: Classic fit, 57% Acrylic, 39% Polyamide, 4% Elastane

COLORS: Black, Red, Blue, Red/White/Blue



CHAIN LOGO

SOCK

Warm, Dry, & Comfortable



KEY FEATURES: Touring fit, premium materials, zonal compression 51% Merino Wool, 42% Polyamide, 7% Elastane

COLORS: Black, Grey, Red/White/Blue

performance fit, 46% Polyamide, 20% Acrylic, 20%

KEY FEATURES: Padded footbed and shin.

Merino Wool, 12% Polypropylene, 2% Elastane



GRAPHIC MIDWEIGHT



MIDWEIGHT PERFORMANCE **2-PACK**

It's dumping. You might have to camp in the lot for the night and get first chair tomorrow. You know it's worth it. Bring a second pair of socks...maybe a two pack? Just sayin...

KEY FEATURES: Classic fit, 57% Acrylic, 39% Polyamide, 4% Elastane

COLORS: Black/White, Red/White/Blue

COMPRESSION TOURING SOCK

51% Merino Wool - 100% Ready for the Skin Track

COLORS: Cinnamon, Green



BIG STEP IN COMFORT SOCK

Built For Comfort

KEY FEATURES: Comfort fit, padding in allIIIIII the right places, 57% Acrylic, 39% Polyamide, 4% Elastane

COLORS: Miltary Green, Red, Seafoam, Black



EMBASSY RENTAL Terrain: Powder, Groomers, Sidecountry, Resort

Riding Style: All-Mountain Freeride Ability Level: Intermediate to Advanced

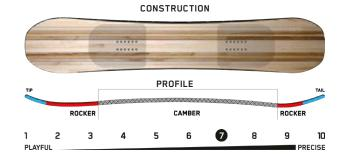


TECH

BAP Core - Tri-species renewable wood core deliver a strong, lightweight, and responsive ride. ICG™ 10 Biax Carbon Fiberglass - Biaxial fiberglass weave w/ 10 integrated carbon stringers. Sintered 4000 Base - Soaks up wax for premium glide while remaining supremely durable.

KEY FEATURES

Directional Combination Camber Profile, BAP Core, ICG™ 10 Biax Glass with Carbon, Sintered 4000 Base, 2x4 Inserts



SIZE CM	EFF. EDGE CM	TIP/WAIST/TAIL	SIDECUT M	STANCE IN	SETACK IN	WT RANGE LB	WT RANGE KG
149	113	28.2-24.1-28.2	7.25	19''	0.5"	90 - 160+	41 - 73+
152	116	28.5-24.4-28.5	7.50	20''	0.5"	110 - 180+	50 - 82+
155	118	28.9-24.7-28.9	7.70	21''	0.5″	120 - 190+	54 - 86+
157	119	29.1-24.9-29.1	7.80	21''	0.5″	120 - 190+	54 - 86+
157W	119	29.9-25.7-29.9	7.80	20''	0.5″	110 - 180+	50 - 82+
159	122	29.5-25.1-29.5	7.90	22''	0.5″	130 - 220+	59 - 100+
159W	122	30.3-25.9-30.3	7.90	22''	0.5″	130 - 220+	59 - 100+
162	123	29.7-25.4-29.7	8.10	23''	0.5"	140 - 230+	64 - 104+
162W	123	30.5-26.2-30.5	8.10	23''	0.5"	140 - 230+	64 - 104+
165W	126	31.0-26.6-31.0	8.30	23''	0.5"	140 - 230+	64 - 104+

K2 SNOWBOARDING | 2024/2025

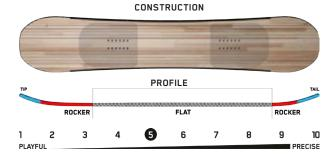


TECH

Aspen Core - Single species wood core provides consistent flex pattern, durability, and snap. ICG™ 10 Biax Carbon Fiberglass - Biaxial fiberglass weave w/ 10 integrated carbon stringers. Extruded 2000 Base - Durable, fast, and resilient without the need for extra maintenance.

KEY FEATURES

Directional Rocker Profile, Aspen Core, ICG™ 10 Biax Glass, Extruded 2000 Base, 2x4 Inserts



SIZE CM	EFF. EDGE CM	TIP/WAIST/TAIL	SIDECUT M	STANCE IN	SETACK IN	WT RANGE LB	WT RANGE KG
153	117	28.6-24.5-28.6	7.90	21"	0.75"	120-190+	54-86+
156	119	28.7-24.7-28.7	8.00	22"	0.75″	120-190+	54-86+
159	122	29.1-24.9-29.1	8.10	22"	0.75″	130-200+	59-91+
160W	122	30.7-26.3-30.7	8.10	22"	0.75″	130-220+	59-100+
164W	127	31.3-26.6-31.3	8.20	23"	0.75"	140-230+	64-104+

DREAMSICLE RENTAL

Terrain: Powder, Groomers, Resort Riding Style: All-Mountain Ability Level: Beginner to Intermediate

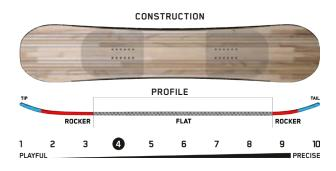


TECH

Rhythm™ Core - Designed to compliment the mechanics and riding style of women riders. ICG™ 10 Biax Carbon Fiberglass - Biaxial fiberglass weave w/ 20 integrated carbon stringers. Extruded 2000 Base - Durable, fast, and resilient without the need for extra maintenance.

KEY FEATURES

Directional Rocker Profile, Rhythm™ Core, ICG™ 10 Biax Glass with Carbon, Extruded 2000 Base, 2x4 Inserts



SIZE CM	EFF. EDGE CM	TIP/WAIST/TAIL	SIDECUT M	STANCE IN	SETACK IN	WT RANGE LB	WT RANGE KG
138	108	27.5-23.7-27.5	7.10	18"	0.75"	90-160+	41-73+
142	111	27.9-23.9-27.9	7.30	19"	0.75"	90-160+	41-73+
146	112	28.4-24.1-28.4	7.40	19"	0.75"	100-170+	45-77+
149	114	28.4-24.2-28.4	7.50	20"	0.75"	100-170+	45-77+

RENTAL

Terrain: Powder, Groomers, Resort Riding Style: All-Mountain Ability Level: Beginner to Intermediate



TECH

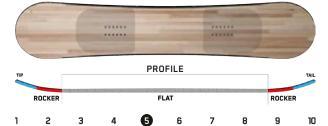
Aspen Core - Single species wood core provides consistent flex pattern, durability, and snap. Biax Fiberglass - A lightweight fiberglass weave at 0 °and 90° provide consistent, smooth flex. Catch-Free™ Tune - Beveled contact points deliver confidence to link turns from day one. Extruded 2000 Base - Durable, fast, and resilient without the need for extra maintenance.

KEY FEATURES

PLAYFUL

Twin Rocker Profile, Aspen Core, Biax Glass,Extruded 2000 Base, Catch-Free™ Tune, 4x4 Inserts





SIZE CM	EFF. EDGE CM	TIP/WAIST/TAIL	SIDECUT M	STANCE IN	SETACK IN	WT RANGE LB	WT RANGE KG
110	85	25.0-21.7-25.0	5.00	13"	CENTERED	<120	<55
120	95	26.2-22.4-26.2	5.50	14"	CENTERED	<120	<55
130	106	27.1-23.0-27.1	6.00	15″	CENTERED	<130	<60
140	112	27.2-23.3-27.2	6.80	18.5″	CENTERED	90-160+	41-73+
145	114	27.5-23.4-27.5	7.00	19"	CENTERED	90-160+	41-73+
150	117	28.2-24.4-28.2	7.80	21"	CENTERED	100-170+	45-77+
155	119	28.8-24.7-28.8	8.00	21"	CENTERED	110-190+	50-86+
160	124	29.5-25.1-29.5	8.50	22"	CENTERED	130-220+	59-100+
157W	119	30.1-26.0-30.1	8.20	22"	CENTERED	130-210+	59-95+
161W	122	30.5-26.3-30.5	8.50	22"	CENTERED	130-220+	59-100+
165W	127	31.1-26.6-31.1	8.80	23"	CENTERED	130-220+	59-100+

MAYSIS RENTAL

Terrain: Powder, Groomers, Sidecountry, Resort Riding Style: All-Mountain Ability Level: Intermediate to Advanced



BLACK

KEY FEATURES

H4 BOA® Fit System with TX3 Lacing, Rubber Reinforced Articulating Cuff Upper with Endo™ 2.0, Intuition® Control Foam 3D Liner, Conda™ with BOA® Liner Lacing, Rubber One Plece Lower Construction, 3D Formed EVA Footbed, This Grips! Premium Rubber Outsole with Harshmellow™, S'Cafe™ Coffee Mesh



SIZES: US MEN 7 - 13 (1/2 SIZES 4.5 - 11.5)

RAIDER RENTAL

Terrain: Powder, Groomers, Resort Riding Style: All-Mountain Ability Level: Beginnner to Intermediate



BLACK

KEY FEATURES

H4 BOA® Fit System, Flex Zone Upper, Intuition® Comfort Foam 3D Liner, Fast-In Liner Lacing System, Die-Cut EVA Footbed, Rubber Light Outsole



SIZES: US MEN 5 - 15 (1/2 SIZES 5.5 - 11.5)

K2 SNOWBOARDING | 2024/2025



SR1 RENTAL





VERDICT RENTAL



CONSTRUCTION:	Hard-Shell
VENTILATION:	Passive Channel
LINER:	Full Wrap
FIT SYSTEM:	K2dialed
WEIGHT:	470
SIZES:	S, M, L/XL
FEATURES:	N/A
CERTIFICATIONS:	Snow Safety (F2040 + EN1077), Bike Safety (CPSC + EN1)

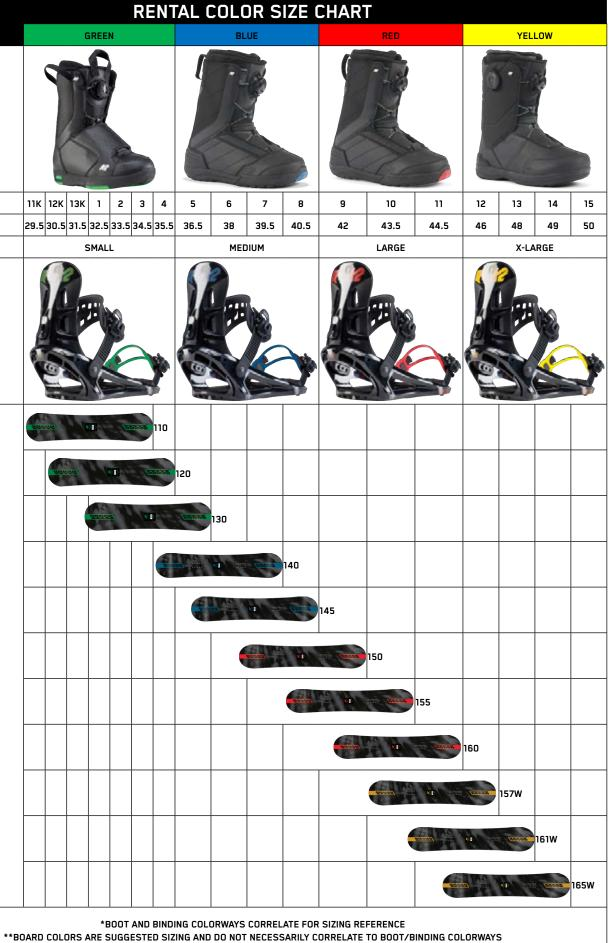
ENTITY RENTAL



CONSTRUCTION:	Hard-Shell
VENTILATION:	Passive Channel
LINER:	Full Wrap
FIT SYSTEM:	K2dialed
WEIGHT:	480
SIZES:	XS, S
FEATURES:	N/A
CERTIFICATIONS:	Snow Safety (F2040 + EN1077), Bike Safety (CPSC + EN1)

						RE	N	AL (COL
COLOR			C	REE	N				E
			File I		Contraction of the second seco				
BOOT SIZE (US)	11K	12K	13К	1	2	3	4	5	6
BOOT SIZE (EU)	29.5	30.5	31.5	32.5	33.5	34.5	35.5	36.5	38
BINDING SIZE			5	SMAL	L				M
						577.578 577	110	120	
			(<u>2200</u>	3	*		Statistical States	130
							5000		
DLENGTH								200	<u> </u>
SUGGESTED BOARD LENGTI									
SUGGES									
**	BOARD	COLC						ING COLI	


K2 SNOWBOARDING | 2024/2025



TECH & SPECS **SNOWBOARD**

PERFORMANCE/FEEL

When it comes to choosing the right snowboard for you, it is important to take height, weight, stability, power transfer, sidecut, flex, and more into consideration. Flex is often seen as the most important - as it will dictate how vou are able to control your board on-snow. To simplify, we measure our flex spectrum using the scale of PLAYFUL to PRECISE





POWDER

qoodness

RAILS/PARK JUMPS/PIPE Boxes, rails, bonks and jibs on-hill or in the streets

Kickers, hips, transitions, and stunt-ditches

GROOMERS That deep, deep white Fresh corduroy.

WARRANTY

We stand by our snowboards. Unless otherwise stated, K2 places a five (5) or three (3) year warranty on all 2024 Snowboards, guaranteeing that they are free of defects in regards to materials or craftsmanship





5 YEAR WARRANTY

All snowboards featuring our A1, S1, and Bambooyah™ Cores come with a five (5) year warranty against manufacturer's defects.

3 YEAR WARRANTY All K2 Snowboards come with a

three (3) year warranty against manufacturer's defects.

K2 EXCLUSIVES

VOLUME SHIFT™ I We've moved volume from the tips and tails of traditional snowboard shapes and placed it underfoot where it can be better controlled. This makes a wider, shorter design that maintains the same float and stability of a traditional board, but increases mobility and maneuverability. More slashing and better lines in the trees are now a reality.

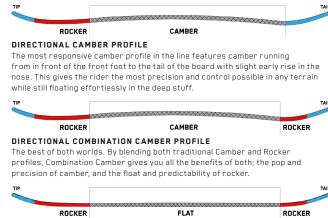
HYBRITECH™ CONSTRUCTION | Backed by years of rigorous testing, Hybritech is the lightest weight, most durable snowboard construction on the market. Removing all excess sidewall material in the tip and tail and adding a 3D capped edge to increase the bond strength of the fiberglass and decrease the swing weight of the board is what makes Hybritech so revolutionary. Our boards will spin faster, maneuver easier, and last longer than any other boards on the market

SINTERED P-TEX SIDEWALLS | By using a profiled Sintered 4000 P-Tex material for the sidewalls in all of our snowboards, we are able to offer riders a host of benefits. P-Tex sidewalls are durable and impact resistant, provide a smoother, damper ride, and helps us to reduce waste in the production process

TWEAKEND"

We've extended the rocker all the way out to the absolute ends of the board, and for good reason! This unlocks new ride-able surface area and gives you a bigger, more stable platform to press, float, and land on.

PROFILES



DIRECTIONAL ROCKER PROFILE

An all-purpose profile designed to the be perfect companion for the all-terrain snowboarder. Directional Rocker Profile has medium-rise rocker in the tip, flat in the middle of the board, and low-rise rocker in the tail, allowing for effortless turns on hardpack and ample float in soft snow and crud.



DIRECTIONAL ROCKER PROFILE

A terrain and powder specific profile, designed to be ridden in deep or soft snow. A rockered, early rise tip provides float and lift in deep snow, and a flat tail provides the perfect platform to finesse or power turn while snorkeling through the deepest of days.



Full camber all the way out or near the contact points provides an ultraresponsive and stable platform for powerful and precise freestyle maneuvers in all terrain or conditions, and delivers most pop available in the K2 line.



TWIN COMBINATION CAMBER PROFILE

The best of both worlds. By blending both traditional Camber and Rocker profiles, Combination Camber gives you all the benefits of both; the pop and precision of camber, and the float and predictability of rocker.



TWIN ROCKER PROFILE

A versatile twin-rocker design built to dominate any freestyle line. Just enough rise in the tip and tail to create a loose, buttery feel without sacrificing pop and response

CORES

A1 CORE | Lightweight, snappy, and durable, our ALL NEW! A1 Core is made from three renewable species of timber - Bamboo, Aspen, and Paulownia. Aspen-dominant to highlight the snap and response of this wood, we've combined it with Bamboo at 30 ° underfoot to increase strength, supercharge the edge-to-edge response, and increase the pressure distribution along the edge. We've also placed lightweight paulownia in the tip and tail help to reduce swingweight.

SI CORE | The smooth-flexing cousin to our A1 core, oure NEW S1 Core is designed to be damp underfoot and stronger than hell. Constructed from Bamboo, Aspen, and Paulownia, the S1 Core let's each wood do what it's best for. Tip-to-tail Bamboo stringers add snap, durability, and damping underfoot and are balanced out by lightweight paulownia in the midbody, tip, and tail help to reduce swingweight. Underfoot, Aspen and Bamboo are placed at 30 ° angles to increase strength, supercharge the edge-to-edge response, and increase the pressure distribution along the edge.

BAMBOOYAH™ BLENDED CORE | Renewable and stronger than hell. Bamboo possesses a higher tensile strength than steel and withstands compression better than concrete, and that's why we offer these boards complete with a five year warranty.

BAP CORE I Bamboo, Aspen, Paulownia, We've blended three species of renewable timber to assemble a core that's strong, lightweight, and designed to enhance damnening without the addition of other materials

ASPEN CORE | A single species of wood ensures consistency - giving riders the advantage of a proven flex, durability, and snap.

RHYTHM CORE | Uniquely shaped and designed to complement the mechanics, geometry, and riding style of female snowboarders, we rely heavily on aspen to make this core snappy and agile, while placing lightweight paulownia in the tip and tail to reduce swingweight and ease turn initiation.ightweight

CORE ADDITIVES

SPACEGLASS™ | An American made Aerospace grade precure fiberglass core insert used to provide unmatched structural performance at reduced weight. SpaceGlass™ inserts increase edge hold along contact points, reduce chatter, and provide unequaled durability.

SPECTRAL BRAID™ | K2's Patented (U.S. Patent No. 10,857, 445) Spectral Braid is a first of its kind variable angle reinforcement that allows for precision tuned torsion and flex by altering the fiber orientation along the length of the snowboards. This makes our snowboards feel lively, energetic, and remarkably composed.

RECESS3D | By reducing the amount of materials in low-stress zones, we're able to reduce the swingweight of your snowboard, while also reducing chatter in the tip and tail - all without sacrificing strength.

CARBON POWER FORK™ | Pre-cambered Carbon Power Fork™ additives are strategically shaped to offer greater response and energy return by increasing the width toward the tail - allowing for more material to be engaged, and more energy to be created the harder the tail is flexed. Add snap to ollies, increase edge pressure, and give energy in and out of turns.

CARBON BACKBONE™ | Tip to tail cambered carbon insert running down the center of the snowboard adds response and rebound for precise control on approaches and landing heavy tricks, and adding snap to every ollie.

CARBON TOROUE FORKS™ | Carbon fiber stringers in a V-shape, extending from just outside of the inserts to the contact points in the tip and tail for added pop, responsive, and stability.

CARBON DARKWEB™ | A carbon fiber X-pattern that is strategically placed underfoot from edge-to-edge to speed up transitions, increase control, and increase underfoot strength

UNDERFOOT REINFORCEMENT | Standard across all snowboards in the K2 Snowboarding collection, additional fiberglass reinforced binding patches placed underneath the binding mount area to increase board strength and decrease board breakages outside the binding

FIBERGLASS TECH

ICG CARBON GLASS™ | Integrating tip-to-tail carbon fiber stringers into fiberglass layups ensures a smooth power release in and out of turns while increasing pop, liveliness, and longevity of the snowboard without adding unnecessary rigidity. We offer ICG™ Glass in two variations; ICG™ 10 Biax, ICG™ 10 Triax, and ICG™ 20 Triax.

TRIAXIAL GLASS | A glass laminate with diagonal layers that adds torsional stiffness for increased stability and improved edge hold. The fibers three layers of fibers are woven at 45°, 45°, and 0°. This makes for a more responsive ride longitudinally and torsionally.

BIAXIAL GLASS | Smooth all-purpose performance with a no-frills design. Fibers are woven together at 0° and 90°, creating a more forgiving flex pattern.

BASES

3D CONTOUR NOSE | 3D contour (spoon) that is gradually blended from the running surface deflects soft snow, eases turn initiation, while remaining predictable on hardpack, Available on both Antidote (3mm) and Special Effects (8mm) models

CARBON INFUSED 5500 SINTERED BASE | Fast, light, and strong. Our Carbon Infused 5500 base is the cream of the crop. By adding carbon to a sintered base, we've increased wax retention and decreased drag for a faster, smoother ride.

WAX INFUSED SINTERED 4001 BASE | Built using the hardest and fastest Sintered base material on the market from Crown, the Wax-Infused Sintered 4001 holds wax longer than other Sintered bases for a smoother glide, longer

SINTERED 4000 BASE | Our Sintered 4000 base absorbs wax deep into the material for relentless glide and unrivaled durability.

EXTRUDED 2000 BASE | Our low-maintenance Extruded 2000 base delivers a consistent glide and is easy to both maintain and repair

STONE GROUND BASES | K2 offers a Stone Ground finish on boards leaving directly from our factory. This ensures that our snowboards arrive to our customers with a flat, open p-tex base that is structured to perform well in all snow conditions. properly absorb wax, and glide faster than a belt sanded board.

CATCH-FREE TUNE | By bringing the contact points out of the snow, this beginner-friendly tune ensures linking turns without a catch. This small amount of bevel in the tip and tail aids in more confidence throughout the learning curve and unlocks faster progression on all terrain

K2 SNOWBOARDING | 2024/2025

			SI	HAF	ΡE				F	PRO	FILI	E					CO	RE					G	LAS	s					ŀ		ITI	VE					IN- ERT	s		:	BAS	E			RA	TIN	G
	DIRECTIONAL	DIRECTIONAL TWIN	TWIN	IAPEKEU Decresson	AELESSSU 3D BASE CONTOUR	VOLUME SHIFT	TWEEKEND	DIRECTIONAL CAMBER	DIRECTIONAL COMBINATION CAMBER	DIRECTIONAL ROCKER	DIRECTIONAL LAT	TWIN COMBINATION CAMBER	TWIN ROCKER	PAULOWNIA TOUR LITE	SI CORE	AI CORE	ВАМВООТАН РЦУТЦМ	BAP	ASPEN	NOODLE	VENEER	SPECTRAL BRAID	ICG TH 20 CARBON TRIAX	ICG" 10 CARBON TRIAX	ILG IN CARBON BIAN TRIAY	IRIAA Blax	TEXTURED TOPSHEET	SPACEGLASS 2.0	CARBON DARKWEB	CARBON TORQUE FORK	CARBON POWER FORK	OLLIE BAR 2.0	OLLIE BAR		BAR CODE	TIP/TAIL GROMMETS	SPLIT TRACK	2 X 4	4X4	EXTRUDED BASE	SINTERED BASE	SINTERED CARBON BASE	CRUWN STONE FINISH	CATCH FREE	FLEX	RAILS/JIB	JUMPS/PIPE	GROOMERS
LANDSCAPE COLLE		ON																																														
ALCHEMIST	•	+	•	• •	·	_	-	·		_		_			•	_	_	_	_			•	_		•	·	•	ŀ	-		•		<u> </u>	•	_			•	_		_	•	• •	+	9	\vdash	\rightarrow	7
ANTIDOTE		•		•	• •	_		·							_	•		_					•					•	•		_		•	•	_			•	_		_	•	• •	+	8	\vdash		7
EXCAVATOR	•	-	-	•	-	ŀ	•	ŀ		+	_	+	\square		•	-		-				+	+	•	-	_	•				•	-	-	•	+		-	•	+		-	•	• •	+	6		-	10 1
MANIFEST		•			+	-		-		+	_	ŀ	\square		+	•						-+	•	+	_	_			•		-	-	-	•			-	•	_		•		+	+	6	\vdash	-	6
INSTRUMENT	•	_	-	•	+	•		·		_	_	-	\square		•	_						+	+	•	·	_				•	_		-	•	+		-	•	-		•		+	+	7		-	9
PASSPORT	•		•	•					•							•								•									•	•				•			•		•		7	4	7	8
WOMENS ALL MOUNTA	UN																					Ţ																					ę					Ą
EXTRAVISION	•	_	-	•	_	_			•	_					_	_	•	-						•	·			_					_	_	_			•			•	_	•	1	5		-	6
DREAMSICLE		·		_		_				•							•							•	·			_					-	•				•		•			·	L	4	\vdash	-	6
FIRST LITE	•												·						•							•							•	•				•		•			•	•	3	5	4	6
IENS ALL MOUNTAIN																																																
ALMANAC	•		·	•	_	ŀ	ŀ					ŀ				_		•								•		_					•					•			·		•	Ļ	5	6	-+	7
EMBASSY	•			•	_	_			•							_		•						•	·			_							_			•			•	_	•	\bot	7	4	7	6
GATEWAY POP		·							•										•					•	•													•		•			•		6	5	5	6
GATEWAY		·								•									•					•	·													•		•			•		5	5	-+	6
STANDARD		•											·						•							•							•	•				•		•			•	•	4	4	5	6
WOMENS FREESTYLE			ļ		ļ					ļ				ļ		ļ	1	1	1							ļ						1		1		ī												
IEDIUM			•								•							•							•				•			•						•			•		•		6	9	-+	5
SPELLCASTER			•									·					•								•	·			•									•			•		•		5	9	-+	5
IME LITE			•									•					•									•							•	•				•		•			•		4	9	6	5
MEN'S FREESTYLE																																																
IYPNOTIST			•						\square		•							•							•	·		•	•			•						•				•	• •		7	10	10	5
MEDIUM			•						\square		•							•							•				•			•						•			•		•	4	6	9	9	5
AFTERBLACK			•									ŀ						•							•	·			ŀ									•			•		•		5	9	8	5
VORLD PEACE			•									ŀ							•							•								•				•			•		•		4	10	7	5
GEOMETRIC			•									•							•															•				•		•					3	10	6	5
DEEP COLLECTON				ļ																																			Ξ,				Ļ					
SPECIAL EFFECTS	•			•	•	•	•			•						·	•							•	·													•			•				7	1	2	7 1
NISEKO PLEASURES	•			•		•	•		•							·	•									•	•											•				•	•		6	1	3	10 1
TREE SPLITTER	•									•											•																			•					7	1	1	1 1
REELOADER	•		•	•			•		•					•									•				•										•					•	•		7	1	1	4
SOLATOR	•			•		•		•						•										•	•		•										•				•		•		8	1	1	3 1
MARAUDER	•		•	•			•		•															•	•												•				•		•		7	1	1	4
YOUTH COLLECTION																																															_	
ANDAL		_	•	-	+	-		-		+		-	•		-	_		-	•			+	+	+	+	•					_		-		-		-		·	•	_		+	•			+	5
KANDI		-	•	+	+	+	-	-		+	_	+	•		+	-	-	+	•			_	_	+	_	•		-	-		-		+	_	+		-		-	•	-	+	4	•	-	7	-	-
LIĽ KAT		_	•	-	+	-	-	-		+	_	+	·		-	_		-		•		+	_	+	+	•					-		-		+	•	-		-	•	_	_	4	•		\vdash	\rightarrow	5
LIL MINI			•										•							•						•										•			·	•				•	2	5	5	5

K2 SNOWBOARDING | 2024/2025

MODEL	SIZE CM	EFF. EDGE CM	TIP/WAIST/TAIL	SIDECUT M	STANCE IN	SETBACK IN	WEIGHT LBS	WEIGHT KG
			LANDS	SCAPE COLLECT	ΓΙΟΝ			
	154	117	29.3-24.7-28.7	7.29	21	0.75"	120 - 200+	54 - 91+
	157	119	29.7-25.0-29.1	7.82	21	0.75"	120 - 200+	54 - 91+
ALCHEMIST	159W	122	31.1-26.3-30.5	7.98	22"	0.75"	130 - 230+	59 - 104+
ALCHEMIST	160	122	30.1-25.3-29.5	7.98	22"	0.75"	130 - 230+	59 - 104+
	163	124	30.5-25.6-29.9	8.14	23"	0.75″	130 - 230+	59 - 104+
	164W	124	31.5-26.6-30.9	8.14	23"	0.75″	130 - 230+	59 - 104+
	145	109	28.2-23.9-28.2	8.6/6.0/8.6	19"	0.75″	90 - 160+	41 - 73+
	148	112	28.6-24.2-28.6	8.8/6.2/8.8	19"	0.75"	90 - 160+	41 - 73+
	151	114	28.9-24.5-28.9	9.0/6.4/9.0	20"	0.75"	120 - 190+	54 - 86+
	154	117	29.4-24.9-29.4	9.2/6.6/9.2	21"	0.75″	120 - 190+	54 - 86+
ANTIDOTE	157	119	29.8-25.2-29.8	9.4/6.8/9.4	21"	0.75″	120 - 190+	54 - 86+
ANTIDOTE	158W	121	30.8-26.2-30.8	9.5/6.9/9.5	22"	0.75″	130 - 210+	59 - 95+
	159	121	30.0-25.4-30.0	9.5/6.9/9.6	22"	0.75″	130 - 210+	59 - 95+
	161W	123	31.2-26.5-31.2	9.7/7.1/9.7	23"	0.75″	140 - 230+	64 - 104+
	162	123	30.4-25.7-30.4	9.7/7.1/9.7	23"	0.75″	140 - 230+	64 - 104+
	163W	124	31.5-26.7-31.5	9.8/7.2/9.8	23"	0.75"	140 - 230+	64 - 104+
	142	104	29.9-25.0-27.9	5.5/6.5	19"	0.75″	90 - 160+	41 - 73+
	146	108	30.5-25.4-28.5	5.7/6.7	19"	0.75″	90 - 160+	41 - 73+
	150	111	31.3-26.0-29.3	5.9/6.9	20"	0.75"	120 - 190+	54 - 86+
EXCAVATOR	154	115	31.8-264-29.8	6.1/7.1	21"	0.75″	120 - 190+	54 - 86+
	158	118	32.4-268-30.4	6.3/7.3	22"	0.75"	130 - 210+	59 - 95+
	162	122	32.7-27.0-30.7	6.5/7.5	23"	0.75"	130 - 210+	59 - 95+
	144	108	28.3-24.0-28.3	8.2/6.1/8.2	19"	0.50"	90 - 160+	41 - 73+
	147	111	28.6-24.3-28.6	8.4/6.3/8.4	19"	0.50"	90 - 160+	41 - 73+
	150	113	29.0-24.6-29.0	8.6/6.5/8.6	20"	0.50"	120 - 190+	54 - 86+
	153	116	29.5-25.0-29.5	8.8/6.7/8.8	21"	0.50"	120 - 190+	54 - 86+
	156	118	29.8-25.3-29.8	9.0/6.9/9.0	21"	0.50"	120 - 190+	54 - 86+
MANIFEST	157W	118	30.6-26.1-30.6	9.0/6.9/9.0	21"	0.50"	120 - 190+	54 - 86+
	159	121	30.1-25.5-30.1	9.2/7.1/9.2	22"	0.50"	130 - 210+	59 - 95+
	160W	121	30.9-26.3-30.9	9.2/7.1/9.2	22"	0.50"	130 - 210+	59 - 95+
	162	123	30.5-25.8-30.5	9.4/7.3/9.4	23"	0.50"	140 - 230+	64 - 104+
	164W	124	31.2-26.5-31.2	9.5/7.4/9.5	23"	0.50"	140 - 230+	64 - 104+
	151	114	30.1-25.4-29.1	7.55	21"	0.75″	110 - 180+	50 - 82+
	154	117	30.0"-25.7-29.5	7.70	21"	0.75″	120 - 190+	54 - 86+
INSTRUMENT	157	119	30.9-26.0-29.9	7.86	22"	0.75″	120 - 200+	54 - 91+
	160	122	31.3-26.3-30.3	8.02	22"	0.75″	130 - 210+	59 - 95+
	163	124	31.7-26.6-30.7	8.18	23"	0.75″	140 - 230+	64 - 104+
	146	109	28.8-24.3-28.0	5.3/7.3/4.8	19"	0.75″	90 - 160+	41 - 73+
	149	112	29.2-24.6-28.4	5.5/7.5/5.0	19"	0.75″	90 - 160+	41 - 73+
	151	113	29.4-24.8-28.6	5.6/7.6/5.1	20"	0.75″	120 - 190+	54 - 86+
	151W	113	30.0 - 25.4 - 29.2	5.6/7.6/5.1	20"	0.75"	120 - 190+	54 - 86+
	154	116	29.9-25.2-29.1	5.8/7.8/5.3	21"	0.75"	120 - 190+	54 - 86+
	154W	116	30.7 - 26.0 - 29.9	5.8/7.8/5.3	21"	0.75"	120 - 190+	54 - 86+
PASSPORT	157	118	30.3-25.5-29.5	6.0/8.0/5.5	21"	0.75"	120 - 190+	54 - 86+
	157W	118	31.1 - 26.3 - 31.1	6.0/8.0/5.5	21"	0.75"	120 - 190+	54 - 86+
	159W	121	31.4-26.6-30.6	6.2/8.2/5.7	22"	0.75"	130 - 210+	59 - 95+
	160	121	30.6-25.8-29.8	6.2/8.2/5.7	22"	0.75"	130 - 210+	59 - 95+
	162W	123	31.8-26.9-31.0	6.4/8.4/5.9	23"	0.75"	140 - 230+	64 - 104+
	163	123	31.0-26.1-30.2	6.4/8.4/5.9	23"	0.75"	140 - 230+	64 - 104+

K2 SNOWBOARDING | 2024/2025

MODEL	SIZE CM	EFF. EDGE CM	TIP/WAIST/TAIL	SIDECUT M	STANCE IN	SETBACK IN	WEIGHT LBS	WEIGHT KG
			WOME	N'S ALL MOUNT	AIN			
	139	105	26.9-23.0-26.9	6.60	18''	0.5"	70 - 160+	32 - 73+
	142	108	27.3-23.4-27.3	6.80	18''	0.5"	70 - 160+	32 - 73+
	145	110	27.7-23.7-27.7	7.00	19''	0.5"	90 - 160+	41 - 73+
	147	112	28.0-24.0-28.0	7.10	19''	0.5"	90 - 160+	41 - 73+
EXTRAVISION	149	113	28.2-24.1-28.2	7.25	19''	0.5"	90 - 160+	41 - 73+
	149W	113	28.8-24.7-28.8	7.25	19''	0.5"	90 - 160+	41 - 73+
	152	116	28.5-24.4-28.5	7.50	20''	0.5"	110 - 180+	50 - 82+
	152W	116	29.3-25.2-29.3	7.50	20''	0.5"	110 - 180+	50 - 82+
	155W	118	29.7-25.5-29.7	7.70	21"	0.5"	110 - 190+	54 - 86+
	138	108	27.5-23.7-27.5	7.10	18"	0.75"	90 - 160+	41 - 73+
	142	111	27.9-23.9-27.9	7.30	19"	0.75"	90 - 160+	41 - 73+
DREAMSICLE	146	112	28.4-24.1-28.4	7.40	19"	0.75"	100 - 170+	45 - 77+
	149	114	28.4-24.2-28.4	7.50	20"	0.75"	100 - 170+	45 - 77+
	153	122	28.9-24.5-28.9	7.80	21"	0.75″	110 - 190+	50 - 86+
	138	108	27.3-23.2-27.3	7.10	18"	CENTERED	90 - 160+	41 - 73+
	142	111	27.6-23.4-27.6	7.30	19"	CENTERED	90 - 160+	41 - 73+
FIRST LITE	146	116	28.0-23.6-28.0	7.50	19"	CENTERED	100 - 170+	45 - 77+
	150	119	28.3-23.8-28.3	7.70	20"	CENTERED	100 - 170+	45 - 77+
	154	121	28.6-24.0-28.6	7.90	20"	CENTERED	110 - 190+	50 - 86+
			MEN	'S ALL MOUNTA	IN			
	137	102	28.7-24.2-27.5	6.00	18''	CENTERED	70 - 160+	32 - 73+
	141	104	29.2-24.6-28.0	6.20	19''	CENTERED	90 - 160+	41 - 73+
	145	108	29.8-25.1-28.6	6.40	20''	CENTERED	110 - 180+	50 - 82+
ALMANAC	149	110	30.5-25.7-29.3	6.60	21''	CENTERED	130 - 220+	59 - 104+
	153	114	31.3-26.3-30.1	6.80	21''	CENTERED	130 - 220+	59 - 104+
	157	117	31.9-26.8-30.7	7.00	22"	CENTERED	130 - 220+	59 - 104+
	161	121	32.4-27.2-31.2	7.90	23''	CENTERED	140 - 230+	64 - 104+
	149	113	28.2-24.1-28.2	7.25	19''	0.5"	90 - 160+	41 - 73+
	152	116	28.5-24.4-28.5	7.50	20''	0.5"	110 - 180+	50 - 82+
	155	118	28.9-24.7-28.9	7.70	21''	0.5″	120 - 190+	54 - 86+
	157	119	29.1-24.9-29.1	7.80	21''	0.5″	120 - 190+	54 - 86+
	157W	119	29.9-25.7-29.9	7.80	20''	0.5"	110 - 180+	50 - 82+
EMBASSY	159	122	29.5-25.1-29.5	7.90	22''	0.5"	130 - 220+	59 - 100+
	159W	122	30.3-25.9-30.3	7.90	22''	0.5″	130 - 220+	59 - 100+
	162	123	29.7-25.4-29.7	8.10	23''	0.5"	140 - 230+	64 - 104+
	162W	123	30.5-26.2-30.5	8.10	23"	0.5"	140 - 230+	64 - 104+
	165W	126	31.0-26.6-31.0	8.30	23"	0.5″	140 - 230+	64 - 104+
	150	117	28.2-24.2-28.2	7.50	20"	0.75″	110 - 180+	50 - 82+
	153	117	28.6-24.5-28.6	7.90	21"	0.75"	120 - 190+	54 - 86+
	156	119	28.7-24.7-28.7	8.00	22"	0.75"	120 - 190+	54 - 86+
	159	122	29.1-24.9-29.1	8.10	22"	0.75"	130 - 200+	59 - 91+
GATEWAY POP	162	125	29.5-25.1-29.5	8.20	23"	0.75"	130 - 220+	59 - 100+
	157W	119	30.3-26-30.3	8.00	22"	0.75"	130 - 220+	59 - 100+
	160W	122	30.7-26.3-30.7	8.10	22"	0.75"	130 - 220+	59 - 100+
	164W	127	31.3-26.6-31.3	8.20	23"	0.75"	140 - 230+	64 - 104+
	150	117	28.2-24.2-28.2	7.50	20"	0.75"	110 - 180+	50 - 82+
	153	117	28.6-24.5-28.6	7.90	21"	0.75"	120 - 190+	54 - 86+
	156	119	28.7-24.7-28.7	8.00	22"	0.75"	120 - 190+	54 - 86+
	159	122	29.1-24.9-29.1	8.10	22"	0.75"	130 - 200+	59 - 91+
GATEWAY	162	125	29.5-25.1-29.5	8.20	23"	0.75"	130 - 220+	59 - 100+
	157W	119	30.3-26-30.3	8.00	22"	0.75"	130 - 220+	59 - 100+
			30.7-26.3-30.7	8.10	22"	0.75"	130 - 220+	59 - 100+
	160W	122			~ ~ ~			

MODEL	SIZE CM	EFF. EDGE CM	TIP/WAIST/TAIL	SIDECUT M	STANCE IN	SETBACK IN	WEIGHT LBS	WEIGHT KG
			MEN'S A	LL MOUNTAIN ((CONT.)			
	152	119	29.0-24.7-29.0	8.00	21"	0.75″	120 - 200+	54 - 91+
	155	122	29.3-24.9-29.3	8.10	21"	0.75"	120 - 200+	54 - 91+
STANDARD	158	124	29.7-25.1-29.7	8.20	22"	0.75"	130 - 210+	59 - 95+
STANDARD	156W	122	30.6-26.2-30.6	8.10	21"	0.75"	130 - 210+	59 - 95+
	159W	127	31.3-26.5-31.3	8.20	22"	0.75"	130 - 220+	59 - 100+
	163W	130	31.7-26.8-31.7	8.30	23"	0.75″	140 - 230+	64 - 104+
				MEN'S FREESTY				
	141	109	27.5-23.5-27.5	6.80	18"	CENTERED	90 - 160+	41 - 73+
	144	112	27.9-23.8-27.9	7.00	19"	CENTERED	90 - 160+	41 - 73+
	147	114	28.4-24.2-28.4	7.20	19"	CENTERED	90 - 160+	41 - 73+
	149	116	28.6-24.4-28.6	7.30	20"	CENTERED	110 - 180+	50 - 82+
MEDIUM	152	118	29.0-24.7 29.0	7.50	21"	CENTERED	120 - 190+	54 - 86+
	154W	121	30.2-25.8-30.2	7.70	21"	CENTERED	130 - 220+	59 - 100+
	155	121	29.4-25.1-29.4	7.70	21"	CENTERED	130 - 230+	59 - 104+
	157	122	29.6-25.2-29.6	7.80	21"	CENTERED	130 - 220+	59 - 100+
	158W	123	30.7-26.2 30.7	7.90	22″	CENTERED	130 - 230+	59 - 104+
	159	123	29.9-25.4-29.9	7.90	22″	CENTERED	130 - 230+	59 - 104+
	140	108	27.9-24.1-27.9	7.20	18"	CENTERED	90 - 160+	41 - 73+
	144	110	28.3-24.2-28.3	7.30	19"	CENTERED	90 - 160+	41 - 73+
SPELLCASTER	147	113	28.6-24.4-28.6	7.40	19"	CENTERED	100 - 170+	45 - 77+
	149	116	28.9-24.6-28.9	7.50	20"	CENTERED	100 - 170+	45 - 77+
	152	118	29.2-24.8-29.2	7.60	21"	CENTERED	110 - 190+	50 - 86+
	138	109	27.2-23.6-27.2	7.20	19"	CENTERED	90 - 160+	41 - 73+
	142	112	27.5-23.8-27.5	7.30	19"	CENTERED	90 - 160+	41 - 73+
LIME LITE	146	114	27.8-24-27.8	7.40	20"	CENTERED	100 - 170+	45 - 77+
	149	117	28.4-24.2-28.4	7.50	20"	CENTERED	100 - 170+	45 - 77+
	153	119	28.5-24.4-28.5	7.60	21"	CENTERED	110 - 190+	50 - 86+
	140	117		7.60	19"	CENTERED	90 - 160+	41 - 73+
	149	117	28.6-24.5-28.6			CENTERED		
	152	119	29.0-24.8-29.0	7.80	20"	CENTERED	110 - 180+	50 - 82+
	154W	121	30.1-25.9-30.1	8.00	21"	CENTERED	120 - 190+	54 - 86+
HYPNOTIST	155 157W	122	29.4-25.1-29.4	8.00	21" 21"	CENTERED	120 - 190+	54 - 86+ 59 - 104+
	157 W	123	30.5-26.2-30.5	8.20	21	CENTERED	130 - 230+	59 - 104+
					22"		130 - 220+	
	160W	126 127	30.9-26.5-30.9	8.40	22"		130 - 230+	59 - 104+ 59 - 104+
	141	109	30.2-25.7-30.2	6.80	18"		90 - 160+	41 - 73+
		112	27.5-23.5-27.5	7.00	10		90 - 160+	41 - 73+
	144	112	28.4-24.2-28.4	7.00	19	CENTERED CENTERED	90 - 160+	41 - 73+
	147	114	28.6-24.4-28.6		20"		110 - 180+	50 - 82+
		118		7.30	20		120 - 190+	
MEDIUM	152 154W	118	29.0-24.7 29.0	7.50	21"	CENTERED	130 - 220+	54 - 86+ 59 - 100+
	154W	121	29.4-25.1-29.4	7.70	21"	CENTERED	130 - 220+	59 - 100+
	157 159W	122	29.6-25.2-29.6	7.80	21"		130 - 220+	59 - 100+
	158W	123	30.7-26.2 30.7	7.90	22"		130 - 230+	59 - 104+
	159	123	29.9-25.4-29.9	7.90	22"		130 - 230+	59 - 104+
	149	114	28.5-24.5 28.5	7.50	19"		110 - 180+	50 - 82+
	151	117	28.8-24.7-28.8	7.70	20"	CENTERED	120 - 190+	54 - 86+
	154	119	29.3-25.1-29.3	7.90	21"	CENTERED	120 - 190+	54 - 86+
AFTERBLACK	157	122	29.7-25.4-29.7	8.10	21"	CENTERED	130 - 200+	59 - 91+
	160	124	30.0-25.7-30.0	8.30	22"	CENTERED	130 - 220+	59 - 100+
	156W	122	30.5-26.2-30.5	8.10	21"	CENTERED	130 - 220+	59 - 100+
	159W	124	30.8-26.5-30.8	8.30	22"	CENTERED	130 - 230+	59 - 104+

K2 SNOWBOARDING | 2024/2025

K2 SNOWBOARDING | 2024/2025

MODEL	SIZE CM	EFF. EDGE CM	TIP/WAIST/TAIL	SIDECUT M	STANCE IN	SETBACK IN	WEIGHT LBS	WEIGHT KG
			MEN'S	FREESTYLE (CO	DNT.)			
	148	114	28.9-24.6-28.9	7.7/7.3/7.7	19"	CENTERED	90 - 160+	41 - 73+
	151	117	29.2-24.9-29.2	7.9/7.5/7.9	20"	CENTERED	120 - 190+	54 - 86+
	154	120	29.6-25.2-29.6	8.1/7.7/8.1	21"	CENTERED	120 - 190+	54 - 86+
WORLD PEACE	157	122	29.9-25.4-29.9	8.3/7.9/8.3	22"	CENTERED	130 - 210+	59 - 95+
	152W	117	30.0-25.7-30.0	7.9/7.5/7.9	20"	CENTERED	120 - 190+	54 - 86+
	155W	120	30.4-26.0-30.4	8.1/7.7/8.1	21"	CENTERED	120 - 190+	54 - 86+
	158W	122	30.7-26.2-30.7	8.3/7.9/8.3	22"	CENTERED	130 - 210+	59 - 95+
	144	106	28.2-24.5-28.2	7.50	19"	CENTERED	110 - 180+	50 - 82+
	148	110	28.6-24.7-28.6	7.60	20"	CENTERED	120 - 190+	54 - 86+
CEOMETRIC	152	114	29.0-24.9-29.0	7.70	21"	CENTERED	120 - 190+	54 - 86+ 59 - 91+
GEOMETRIC	156 151W	118 113	29.4-25.1-29.4 30.1-26.0-30.1	7.80	22" 21"	CENTERED CENTERED	130 - 200+	59 - 91+
	151W	115	30.4-26.2-30.4	7.80	21"	CENTERED	130 - 200+	59 - 91+
	154W	119	30.7-26.4-30.7	7.90	22"	CENTERED	130 - 200+	59 - 91+
	137 W	115				CENTERED	130 200+	33 31+
	140	99	31.3-26.8-29.3	6.20	20"	0.75″	90 - 160+	41 - 73+
	144	101	32.1-276-30.1	6.40	21"	0.75"	90 - 160+	41 - 73+
SPECIAL EFFECTS	148	105	32.7-28.0-30.7	6.60	22"	0.75″	120 - 190+	54 - 86+
	152	109	33.3-28.4-31.3	6.80	22″	0.75″	130 - 210+	59 - 95+
	151	112	30.9-26.1-28.7	7.40	20"	0.75"	110-190+	50-86+
NISEKO PLEASURES	156	117	32.1-27.1-29.9	7.70	21"	0.75″	130-230+	59-104+
TREE SPLITTER	136	98	30.2-25.0-25.7	9.00	NA	NA	90 - 220+	40 - 100+
IREE SPLITTER	120	86	29.0-24.2-24.5	9.00	NA	NA	70 - 190+	32 - 86+
	147	108	28-23.8-27.6	7.70	19"	1"	90 - 160+	41 - 73+
	151	111	28.6-24.2-28.2	7.70	20"	1"	120 - 190+	54 - 86+
	156	115	29.5-24.8-29.1	7.70	21"	1"	120 - 190+	54 - 86+
FREELOADER	159	117	29.8-25-29.4	7.70	22"	1"	130 - 210+	59 - 95+
	162	119	30.2-25.2-29.8	7.70	23"	1"	130 - 210+	59 - 95+
	158W	116	30.4-25.6-30	7.70	22"	1"	130 - 200+	59 - 91+
	163W	120	31.4-26.4-31	7.70	23"	1"	130 - 210+	59 - 95+
	166W	122	32.1-26.9-31.7	7.70	23"]"	140 - 230+	64 - 104+
	142	104	29.9-25.0-27.9 30.5-25.4-28.5	5.5/6.5	19" 19"	0.75"	90 - 160+	41 - 73+ 41 - 73+
	146 150	108	31.3-26.0-29.3	5.7/6.7	20"	0.75	120 - 190+	54 - 86+
ISOLATOR	150	115	31.8-26.4-29.8	6.1/7.1	21"	0.75	120 - 190+	54 - 86+
	154	118	32.4-26.8-30.4	6.3/7.3	22"	0.75"	130 - 210+	59 - 95+
	162	122	32.7-27.0-30.7	6.5/7.5	23"	0.75"	130 - 210+	59 - 95+
	147	108	28-23.8-27.6	7.70	19"	1"	90 - 160+	41 - 73+
	151	111	28.6-24.2-28.2	7.70	20"	1"	120 - 190+	54 - 86+
	156	115	29.5-24.8-29.1	7.70	21"	1"	120 - 190+	54 - 86+
	159	117	29.8-25-29.4	7.70	22"	۳)	130 - 210+	59 - 95+
MARAUDER	162	119	30.2-25.2-29.8	7.70	23"	۳)	130 - 210+	59 - 95+
	158W	116	30.4-25.6-30	7.70	22"	۱"	130 - 200+	59 - 91+
	163W	120	31.4-26.4-31	7.70	23"	۳)	130 - 210+	59 - 95+
	166W	122	32.1-26.9-31.7	7.70	23"	1"	140 - 230+	64 - 104+

MODEL	SIZE CM	EFF. EDGE CM	TIP/WAIST/TAIL	SIDECUT M	STANCE IN	SETBACK IN	WEIGHT LBS	WEIGHT KG
			YOU	JTH COLLECTIO	N			
	132	102	27.1-23.1-27.1	6.20	17"	CENTERED	<120	<55
	137	107	27.5-23.4-27.5	6.60	18"	CENTERED	<130	<60
VANDAL	142	112	28.0-23.7-28.0	7.00	19"	CENTERED	<130	<60
	145W	114	29.1-24.7-29.1	7.20	20"	CENTERED	<150	<68
	148W	117	29.4-25.0-29.4	7.40	20"	CENTERED	<160	<73
	129	96	25.6-22.4-25.5	7.00	15"	CENTERED	<120	<55
KANDI	134	101	26.1-22.6-26	7.20	16"	CENTERED	<130	<60
KANDI	137	109	26.8-22.9-26.7	7.30	17"	CENTERED	<130	<60
	141	111	27.2-23.2-27.1	7.50	18"	CENTERED	<150	<68
	75	56	20.0-18.0-20.0	6.50	12"	CENTERED	<90	<40
	90	68	20.2-18.0-20.2	7.10	13"	CENTERED	<100	<45
LIL KAT	100	75	21.9-19.0-21.9	7.50	14"	CENTERED	<110	<50
	110	83	23.0-20.0-23.0	7.90	16"	CENTERED	<120	<55
	120	90	24.8-21.5-24.8	8.50	16"	CENTERED	<120	<55
	75	56	20.0-18.0-20.0	6.50	12"	CENTERED	<90	<40
	90	68	20.2-18.0-20.2	7.10	13"	CENTERED	<100	<45
	100	75	21.9-19.0-21.9	7.50	14"	CENTERED	<110	<50
LIL MINI	110	83	23.0-20.0-23.0	7.90	16"	CENTERED	<120	<55
	120	90	24.8-21.5-24.8	8.50	16"	CENTERED	<120	<55
	130	98	26.5-23.0-26.5	9.10	17"	CENTERED	<130	<60
			REN	TAL COLLECTIO	N			
	149	113	28.2-24.1-28.2	7.25	19"	0.5"	90 - 160+	41 - 73+
	152	116	28.5-24.4-28.5	7.50	20''	0.5"	110 - 180+	50 - 82+
	155	118	28.9-24.7-28.9	7.70	21''	0.5"	120 - 190+	54 - 86+
	157	119	29.1-24.9-29.1	7.80	21''	0.5″	120 - 190+	54 - 86+
	157W	119	29.9-25.7-29.9	7.80	20''	0.5"	110 - 180+	50 - 82+
EMBASSY RENTAL	159	122	29.5-25.1-29.5	7.90	22''	0.5"	130 - 220+	59 - 100+
	159W	122	30.3-25.9-30.3	7.90	22''	0.5"	130 - 220+	59 - 100+
	162	123	29.7-25.4-29.7	8.10	23"	0.5"	140 - 230+	64 - 104+
	162W	123	30.5-26.2-30.5	8.10	23"	0.5″	140 - 230+	64 - 104+
	165W	126	31.0-26.6-31.0	8.30	23"	0.5"	140 - 230+	64 - 104+
	153	117	28.6-24.5-28.6	7.90	21"	0.75"	120-190+	54-86+
	156	119	28.7-24.7-28.7	8.00	22"	0.75"	120-190+	54-86+
GATEWAY RENTAL	159	122	29.1-24.9-29.1	8.10	22"	0.75"	130-200+	59-91+
	160W	122	30.7-26.3-30.7	8.10	22"	0.75"	130-220+	59-100+
	164W	127	31.3-26.6-31.3	8.20	23″	0.75"	140-230+	64-104+
	138	108	27.5-23.7-27.5	7.10	18"	0.75″	90-160+	41-73+
	142	111	27.9-23.9-27.9	7.30	19"	0.75"	90-160+	41-73+
DREAMSICLE RENTAL	146	112	28.4-24.1-28.4	7.40	19"	0.75"	100-170+	45-77+
	149	114	28.4-24.2-28.4	7.50	20"	0.75"	100-170+	45-77+
	140	112	27.2-23.3-27.2	6.80	18.5"	CENTERED	90 - 160+	41 - 73+
	145	114	27.5-23.4-27.5	7.00	19"	CENTERED	90 - 160+	41 - 73+
	150	117	28.2-24.4-28.2	7.80	21"	CENTERED	100 - 170+	45 - 77+
	155	119	28.8-24.7-28.8	8.00	21"	CENTERED	110 - 190+	50 - 86+
	160	124	29.5-25.1-29.5	8.50	22″	CENTERED	130 - 220+	59 - 100+
RENTAL	157W	119	30.1-26.0-30.1	8.20	22"	CENTERED	130 - 210+	59 - 95+
	161W	122	30.5-26.3-30.5	8.50	22"	CENTERED	130 - 220+	59 - 100+
	165W	127	31.1-26.6-31.1	8.80	23"	CENTERED	130 - 220+	59 - 100+
	110	85	25.0-21.7-25.0	5.00	13"	CENTERED	<120	<55
	120	95	26.2-22.4-26.2	5.50	13	CENTERED	<120	<55
	130	106	27.1-23.0-27.1	6.00	15"	CENTERED	<130	<60
	130	100	27.1-23.0-27.1	0.00	1.5	CENTERED	N130	

K2 SNOWBOARDING | 2024/2025

TECH & SPECS **BINDINGS**

CHASSIS

SPLITBOARD-SPECIFIC ALUMINUM | Based off a tried and true splitboard baseplate, this chassis works with a splitboard puck-mount system and features an easy-to-use rail and hook system for the interchange between walk and ride modes.

MODULE™ | Featured on all K2's new bindings, the Module chassis is composed of a fiberglass infused nylon, and minimizes "dead" board flex zones directly underneath the binding. This in turn allows the rider to feel the flex and response of the entire board length, while providing maximum support, security, comfort, and vibration damping. Intergrated with our all new Sugarcane EVA Canted Harshmellow™ Footbed w/ Pods on every Module chassis.

PROFUSION™ | Simple, tough, and lightweight, the ProFusion™ chassis is the go-to standard in the K2 binding collection. On-board tool-less power ramp and toe strap adjustments are paired with multiple ankle-strap mount points to help dial in perfect fit and ideal power transfer.

TRIPOD™ | A way to rethink the traditional binding baseplate design. Designed to act as the most biomechanically efficient chassis possible, the TriPod™ baseplate features power transmission pods that coincide with the three points of contact of the foot and is designed to flex the way that the foot is naturally meant to.

A-LINE™ | Our female-specific A-Line™ chassis is a one-piece design for lightweight performance, power, and comfort. This polycarbonate baseplate was designed in collaboration with our Women's Alliance™ product group and is fully outfitted with tool-less adjustment for a custom fit.

CLICKER™ X | The Clicker™ X chassis features a guide that glides you into the system and a 3 degree cant that helps put riders in their natural riding position.

HIGHBACKS

FRI HIGHBACK | K2's new FRI Highback harnesses the strength and sustainability of the castor bean, and represents a huge step toward our over goal of carbon petneutrality. All new and feature on the women's Path and men's Program binding.

AM 1 HIGHBACK | K2's new AM1 Highback harnesses the strength and sustainability of the castor bean, and represents a huge step toward our over goal of carbon net-neutrality. All new and feature on the women's Albanv and men's Edition hinding

TEAM HIGHBACK | K2's new Team Highback harnesses the strength and sustainability of the castor bean, and represents a huge step toward our over goal of carbon net-neutrality. All new and feature on the women's Network and men's Rond binding.

GAP ERASER™ | Gap Eraser™ technology completely eliminates all gapping between boot, highback, and heelcup, creating an even stronger bond between you and your snowboard. Better contact means better response

TWEAKBACK™ | Tweakback™ highbacks are constructed using an injected urethane that is formulated toperform in cold temperatures and will allow you to flex the highback to its limit without any distortion.

ALL-TERRAIN | The most durable temperature resistant highback shapes that make every K2 binding model perform best for its designed purpose. Available in both Nylon and Polycarbonate materials.

ECLIPSE™ HIGHBACK | Slightly shorter than it's men's counterparts and uses female-specific geometry to ensure maximum comfort and performance.

STRAPS/ADDITIVES

DUAL DENSITY ANKLE STRAP | K2's new dual density ankle strap harnesses the strength and sustainability of the castor bean, and represents a huge step toward our over goal of carbon net-neutrality. All new and feature on the women's Path and men's Program binding

SINGLE DENSITY ANKLE STRAP | K2's new single density ankle strap harnesses the strength and sustainability of the castor bean, and represents a huge step toward our over goal of carbon net-neutrality. All new and feature on the women's Albany and Network binding, and the men's Edition and Bond binding.

DUAL DENSITY TOE STRAP | K2's new dual density toe strap harnesses the strength and sustainability of the castor bean, and represents a huge step toward our over goal of carbon net-neutrality. All new and feature on the women's Path and Albany binding, and the men's Program and Edition binding.

SINGLE DENSITY TOE STRAP | K2's new single density toe strap harnesses the strength and sustainability of the castor bean, and represents a huge step toward our over goal of carbon net-neutrality. All new and feature on the women's Network binding, and the men's Bond binding.

SENDER™ | Padless and responsive. The Sender™ ankle strap is a comfortable and low-profile ankle strap that was built to optimize power transfer and look damn good.

BENDER™ | Twist and shout. Our Bender™ strap is our most flexible padless ankle strap option. We created it with the aim to improve freestyle mobility and help you tweak until those bindings creak.

P.I. | Available on our Sonic and Cassette binding models, our new P.I. ankle strap is forgiving, comfortable, and lightweight.

CUSTOM CADDI™ | The most cushion out of any strap in our offering, this proven design features ladder covers and durable PU laminates

ASYM STRAP™ | 3D contoured shape with a narrower waist profile focuses this design on fit and flex.

PERFECT FIT™ 2.0 | Fitting good and looking better. The Perfect Fit™ 2.0 Strap's engineered to provide maximum adjustability, and fit each and every boot, no matter the brand

PERFECT FIT[®] I Hinged design fits any boot toe shape, holds well, and sits in a low-profile configuration

MULTIMOUNT™ I Featured on the Module™ Chassis, mulitole mount points for the ankle strap on the Module chassis allow for a fine-tuned, custom fit.

LEAN BLOCK | Featured on our FR1 and AM1 highbacks, a traditional forward lean adjustment allow the rider to fine-tune the response of the binding and board.

CAM LOCK™ CENTER ADJUSTING | Center and adjust your straps with your gloves on.

HINGE MOUNT™ | The hinge mount ensures your ankle straps easily stay out of the way

TOOL-LESS UNIVERSAL™ | Tool-less adjustment allows for on-board, on-the-fly changes

RATCHETS

SIGNATURE ALUMINUM K2 RATCHET | Lightweight fixed-pivot aluminum ratchet constructed from T6061 Aluminum

SIGNATURE POLY K2 RATCHET | Large release lever for super easy exit and resin composite construction for lightweight durability.

EZ FEED RATCHETS™ | A wider, tapered ladder opening allows for the easiest of entry. No need to take the gloves off.

				СН	AS	SIS				ł	=00	DTE	BED			Н	IIGI	HB/	ACK	s				A	NKL	E S	TR	AP			T	'OE	ST	RA	P	RA	TC	HE	TS		,	AD.	JUS	STM	IEN	тs		
	SPLITBOARD ALUMINUM	MODULE™	PROFUSION**	FUSION [™]	TRIPOD **	A-LINE" CHASSIS		MULTI-COMPATIBLE DISC	MINI DISC		LANIEU SUGARCANE EVA W/ HARSHMELLUW"		TOLL EVA FOULDED TOE AND HEEL FORMED FOOTBED		GF NYLON AT CLICKER [™] X HB	ALL-TERRAIN (NYLON OR PC)	TWEAKBACK [™] (URETHANE)	FRI	AMI	TEAM	PREMIUM FREERIDE MATERIAL	DUAL DENSITY CASTOR BEAN	SINGLE DENSITY CASTOR BEAN	STITCHED ANKLE STRAP	JU ANKLE STRAP PADDED STITCHED STRAP	SENDER [™] STRAP	BENDER [™] STRAP	EVA PADDED		CAM-LUCK CENTERING HINGE MOTINT	DUAL DENSITY CASTOR BEAN		PERFECT FIT	STANDARD PADLESS	CAM-LOCK CENTERING	ALUMINUM FIXED PIVOT RATCHET	MEGA PC LEVER	YUUTH PC RACHET	CINCH DRAG RATCHET	100% T00L-LESS	ONE TOOL ADJ.	ADJUSTABLE POWER RAMP	ON-BOARD POWER RAMP ADJUSTMENT	AIRLOCK FORWARD LEAN ADJUSTMENT	LEANBLOCK	FORWARD LEAN ADJUSTMENT	TOOL-LESS FORWARD LEAN ADJUSTMENT	PROF BACK FOR LUOKING
								1		1		ł	ľ					1												ł																Ļ		
	_		+	+	-	+	-	•		•	+			-	•	-	-	-				-		-	_				-		_	-		_	_	-		-	+	-	•	-	\square		+	•	+	5
								•		•					•																										•					•		5
SPLITBOARDING FAROUT																					-									-																		7
WOMEN'S COLLECTION															•	•					•											•			•	•					•							Ĺ
PATH											.																																					9
ALBANY			+	+	-	+							+				+	+				-		+					+			+		-					+				H					6
NETWORK			+	+		+	1.				+.	. .				\vdash	┢	+		•		+		+					+					-			-		+									7
MERIDIAN		\vdash	+	+		+	+	+			+	1.		+		-		+						+								+		+				+	+				H		+		+	5
BEDFORD		\vdash	+	+	+		+				+	+.		+			+	+														-		+			-		+						+			4
CASSETTE		\square	+	+			+				+	1.				\vdash	.	+						+								-							+						+			3
MEN'S COLLECTION																																																
PROGRAM																																																9
EDITION		•		+		+		•			.	1.					t		•			╡				1											+		+		•				•	•		6
BOND		•						•		•	1.			•						•		╡	•	+					1			•					\uparrow		+			•	•		•	•		7
FORMULA			•	1				•		•	\uparrow	1.										+		+			•						•						+	•			•	•		•		6
INDY			•			+	1							1	•	•								+		1				•						•			+	•			\cdot	•		•		4
SONIC			•			+	1				1			1	•	•								+	•	1		•		•							•		.†				•	•		•		3
YOUTH COLLECTION																																							Ż									
YOU+H										•																	•			•			•				•		·	•		•	•			•		3
MINI TURBO			1								1				•	•						1							•	•									·T	•								2
LIL KAT															•	•										1			•	•									۰Ť	•								2

FOOTBEDS/MOUNT DISC

SUGARCANE EVA CANTED HARSHMELLOW™ FOOTBED W/ PODS | Derived from scrap native sugarcane raised with minimal impact on rainforests, the footbeds on our Module chassis represent a huge leap toward our goal of carbon net-neutrality. Integrated with K2's proprietary Harshmellow™ technology, our these eco-conscious footbeds provide grip, cushion, and performance for all day riding in every condition.

THIS GRIPS™ BASEPAD | K2's proprietary rubber compound, integrated onto the bottom of our Module chassis, provides vibration damping and cushion between board and binding, reducing fatigue and joint impact.

3° CANTED EVA FOOTBED | Featured on every K2 binding, a 3° inward cant places the rider in a more ergonomic stance, reducing fatigue and increasing comfort in all terrain and conditions

MINI MOUNT DISC | Featured on our Tripod Chassis, a smaller mount disc minimizes the "dead" board flex zone underfoot, allowing for a truer board flex and

MULTI-COMPATIBLE MOUNT DISC | Featured on K2's Profusion™ and A-Line™ Chassis. Intergrated with offset mount holes for centering the binding on the board and minimizing heel and toe drag.

TECH & SPECS BOOTS

SHELL LACING





THE ORIGINAL BOA® BOOT COMPANY | Introducing BOA® Fit System to the snowboard market well over a decade ago, K2 believes that now, more than ever, BOA® is a standout advantage

FOCUS AND ZONAL BOA® FIT SYSTEM | A two reel BOA® Fit System that allows for the upper and lower zones of the boot to be tightened independently

BOA® FIT SYSTEM AND COILER BOA® FIT SYSTEM | A cable and reel based lacing system that creates even tension and easy lacing operation. This system features low friction guides for even tightening. BOA® Coiler works to automatically retract lace slack so your boots stay nice and neat.

TX3 BOA® LACING | BOA®'s first textile lace in the snowboarding category, TX3 is constructed from recycled PET with a structural core. This lace provices a softer, more flexible look similar to the characteristics of a traditional lace but the superior closure of a BOA® system.

TRADITIONAL LACE | No wires, reels, or pulls needed. Our braided textile laces offer a tried and true feel and customizable fit

45° LACE LOCK | Positioned at the transition to the instep to give you a guick and easy ability to zonally lace your boots and keep them that way.

NO-SNOW LACE COVER | Protects traditional laces from snow, moisture, and abrasion. Waterproof zipper.

LINER LACING

CONDATM WITH BOAR | UPDATED! | A natented K2 liner lacing system that uses a urethane harness to gently hug your ankle, creating unrivaled heel hold. BOA® Conda™ allows for adjusting liner tightness and heel hold on the fly from outside of the boot, even with aloves on.

3-POINT HARNESS | The 3-Point Harness is a straightforward solution that doesn't skimp on support. This system aims to optimize heel hold, while providing ankle support and unrivaled stability to help reduce fatigue. A taller, Pro Version is found on Orton and Format models for additional support.

REMOVABLE 3-POINT HARNESS | Now with the ability to choose your fit with \square our removable harness that locks to the shell to give you the choice of the amount of hold you want. Found on the Taro Tamai Snowsurfer LS and Taro Tamai Snowsurfer models

FAST-IN | No frills adjustment and locks solid for all day fit and comfort. Easy to use and comfortable all day long

LINER CONSTRUCTION





K2 AND INTUITION® | Using Intuition® EVA, a patented foam developed specifically to be lightweight, moldable, flexible, and durable, K2 aims to create the most comfortable and best performing snowboard boot liners in the world.

INTUITION® SPACEHEATER™ | A liner designed for comfort and warmth, from start to finish. It features reflective heat blanket panels that work to trap heat in and keep cold out. These reflective heat blankets work alongside heat moldable Intuition® foam, internal J-Bars, and 3D molded dual-density EVA insoles to keep your foot comfortable and warm all day long.

INTUITION® PRO FOAM 3D | Our most supportive liner, featuring a high-density Intuition® foam for added support without sacrificing comfort. This liner features both internal and external J-Bars around the ankles, where extra support is needed

INTUITION® CONTROL FOAM 3D | Built with a blend of high and medium density Intuition® foam, this is our most versatile liner. With internal and external J-Bars and a 3D molded EVA insole, the Control Foam 3D liner is built to provide all-day comfort and support.

INTUITION® COMFORT FOAM 3D | Built for comfort and long-lasting fit, this liner is a softer build and features both internal and external J-Bars for added ankle support and heel hold

COMFORT FOAM EVA | Focused on out-of-the-box fit and lasting comfort, the Control Foam liner has a forgiving flex and is packed with internal J-Bars for added ankle support.

BOOT MATERIALS

ENDO horshmellow



ENDO™ CONSTRUCTION | A K2 Snowboarding exclusive, Endo™ Construction allows us to alter the flex response and rehound of a spowhoard boot without adding extra materials (extra materials = extra weight). By replacing additional materials with an injected heel-counter, adding extra rebound is as easy as a formula change and helps us to provide a more consistent flexing, longer-lasting snowboard boot.

HARSHMELLOW™ | Harshmellow™ is a magical dampening system that replaces industry standard foam dampening materials. Harshmellow™ is strategically placed to dampen vibration underfoot to provide for a more "quiet" feel underfoot, reduce vibration from impact, and reduce fatigue while snowboarding.

REINFORCED RUBBER | Abrasion resistant reinforced outsole rubber is placed in areas of high stress to extend the life of the boot and increase durability.

HDR PREMIUM SYNTHETICS | Eight times more durable than a standard polyurethane material, HDR Premium Synthetics is a proprietary synthetic durable finish designed for extreme conditions. The dynamic resin system provides exceptional abrasion and durability performance well beyond standard synthetic materials.

SPACEHEATER™ FOOTBED | We've gone the extra mile to ensure that you stay warm and comfortable. By adding a reflective SpaceHeater™ material to the footbed on our boots, we're helping to trap heat inside the shell.Found On: Taro Tamai Snowsurfer (+ LS), Aspect, Thraxis, Waive, Holgate, Orton, Ender, Hanford, Maysis, Format, Estate, Trance, & Contour models,

S'CAFE COFFEE MESH | With functionality and sustainability in mind. K2 coffee mesh is made from recycled post-consumer coffee grounds that is combined with post consumer recycled polyester. This mesh enhances odor control and moisture management of our standard lining mesh and is made from 95% recycled material with no added chemicals.

HARSHMELLOW™ PRO/PLUS FOOTBEDS | New for 22/23, we've completely redesigned every footbed we put into our boots. Three separate compositions, Pro. Plus. and Base, now all incorporate K2's proprietary Harshmellow™ damping into the layup of the footbed. The result is superior vibration absorbing and comfort for allday excursions into the backcountry or hiking and riding around the resort.

LASTING

K2 Snowboarding uses a 1-to-1 lasting system for every liner and shell throughout the entire collection. This ensures the customer will get the best possible fit when they put their foot into a K2 snowboard boot.

TRADITIONAL LAST | Our Traditional Last is based around a D Last with 11° of forward lean. Available on Boundary, Lewiston, Darko, Raider, Market, Kinsley, Sapera, Cosmo, Haven, and Belief.

PERFORMANCE LAST | Our Performance Last is based around a D Last through the forefoot with a more performance-focused heel pocket, and also features 11° of forward lean. Available on Aspect, Thraxis, Waive, Holgate, Orton, Ender, Hanford, Maysis, Format, Estate, Trance, Contour, Thraxis Clicker™ X HB and Maysis Clicker™ X HB models.

WIDE LAST | Our Wide Last is based around an E & ½ Last with 11° of forward lean. Both shell and liner at 7mm wider than our traditional last and boot shell. Available on Maysis Wide.

6+3 LAST | Unique to the Taro Tamai Snowsurfer shell, our 6+3 last features a more relaxed feel and is built to encourage turns. By reducing forward lean 6°, it provides a more upright feel, and it is met with 3° of medial lean that helps to bring the knees into the natural riding stance. Available on Taro Tamai Snowsurfer LS, Taro Tamai Snowsurfer.





VIBRAM® ROLLSOLE OUTSOLE | Designed with mobility in mind, the Roll Sole™ Outsole aims at providing additional range-of-motion without sacrificing any support (thanks, Harshmellow™). This outsole is ergonomically shaped and allows riders additional maneuverability for next-level heelside carves and surf-style vibes.

VIBRAM® MOUNTAINEER OUTSOLE | The Mountaineer outsole is the first of its kind. An outsole designed specifically for snowboarding and the mountaineering that is required to get to those larger-than-life lines. With Vibram® rubber and a traditional lug design, this crampon compatible outsole is built to work with all the dear vou need.

VIBRAM® V5 OUTSOLE | Vibram® V5 Outsole features a full EcoStep rubber (30% regrind) with and Harshmellow™ pods under the toe and heel to reduce noise underfoot. The V5 Outsole is the perfect combination of sustainability and performance.

THIS GRIPS! PREMIUM RUBBER OUTSOLE | A K2 exclusive built to offer the best possible performance at the lowest possible weight. An EVA midsole with Harshmellow™ pods makes this quiet underfoot, and a dual rubber compound provides unmatched grip for the parking lot and the boot pack.

THIS GRIPS! PREMIUM FREESTYLE OUTSOLE W HARSHMELLOW™ | Premium dual-density rubber outsole featuring K2's proprietary This Grips™ Compound. Taking inspiration from modern skate footwear, our new cupsole outsole features a rounded heel for less drag whille hiking, a wrapped arch for support and stability, and vibration damping Harshmellow™ in the heel and forefoot.

ROLLSOLE™ OUTSOLE | TheRollSole Outsole aims at providing additional rangeof-motion without sacrificing grip or support. This outsole is keeps the overall weight of the boot down while offering extra mobility side to side.

RUBBER LIGHT OUTSOLE | Full rubber bottom for maximum grip and durability is matched with our impact absorbing Harshmellow™ technology - reducing fatigue and providing a quiet feel underfoot.

PHYLIGHT™ OUTSOLE | This EVA outsole offers a uniform flex and the durability of a rubber outsole in a lighter-than-light package.

LOW PRO OUTSOLE | A lightweight solid rubber cupsole that grips hard and lasts long

CLICKER™ X OUTSOLE I The Clicker™ X outsole features exaggerated rocker for walkability and a full rubber outsole for both hikability and durability. Harshmellow is integrated in the midsole and is all securely layered around our Clicker™ X technology.

BRIGHT FUTURE OUTSOLE | Lighting up the stoke and fun for groms everywhere, this LED light powered outsole is built to be lightweight and have tons of grip for lasting the whole day.

		UF	PE	R			LI	NE	R CO	DNS	TRI	JCT	10	N		L	INE	R	.AC	INC		F	001	BE	D					οι	JTS	OL	E									LA	CIN	IG				
	WALK MUDE		ARTICULATING CUFF		RUBBER REINFORCED	INTUITION [™] SPACE HEATER		۵.	INTUITION TH CONTROL FOAM 3D		RNAL J BARS	EXTERNAL J BARS	CORED ANKLE POCKETS		S'CAFÉ™ COFFEE MESH			NI HAKNESS	3 PUINT HARNESS	SS	NEW LACE LOCK		HARSHMELLOW TH PLUS INSOLE		+ GROWS A LONG SHIMS	VIBRAM® ROLL SOLE	VIBRAM® MOUNTIANEER	VIBRAM® V5	THIS GRIPS! PREMIUM RUBBER	THIS GRIPS! CUP SOLE			SO	CLICKER TH X OUTSOLE	BRIGHT FUTURES	RENTAL	HARSHMELLOW TM DDA® STAINI ESS STEEL SS2 LAFE	TX3 BDAR LACE		H4 BOA® COILER	H4/M3 ZONAL BDA®				INTAGRATED LACE LOCKS	PLASTIC TOUTHED LACED HOUR DENTAL DOA © W/ SUIELD	INFINITY STRAP	FLEX RATING
CLICKER™ X HB															4	-													-						-													
KAMAS CLICKER™ X HB		•	•	•	•	·	٠				•	٠	•		•		\perp					•									1			·			•	•	•								\perp	10
MAYSIS CLICKER™ X HB		•	·	•					•		·	٠	•		•		·						•											·				•		•								7
MAYSIS CLICKER™ X HB WIDE		•	·	•					•		•	٠	•		•								•											·				•		•								7
BOUNDARY CLICKER™ X HB		•							•	,	•	•																						•				•			•							6
KINSLEY CLICKER™ X HB		•	•						•		•	•																						•				•			•							6
WOMEN'S ZONAL																																																
FORMAT	T		• •		•	•	•				•	•	•		•				•		•	•						•									•		T		•							7
TRANCE	T	•		•	•				•		•	•	•		•				•		•		•						•								•	•	Ť		•						T	7
KINSLEY	t	1.				Π		1	•		•	•		•			1			T	•	\uparrow			1				•		T						•	•	1	1	•				\uparrow	1	T	6
WOMEN'S CONDA™																																																
CONTOUR																																															Т	8
WOMEN'S LACE																																															<u>نہ</u>	
COSMO																																															T	4
												·	•	•																														•				-4
WOMEN'S ENTRY BOA®																																																
HAVEN	+	-	· -	+	-			-		•	•	•		-	+	+	+	+	•	+	•	+		·	+	-		$\left \right $	+	•	+	+		$\left \right $	_	+		•	+	•	-		_	_	+	+	+-	4
BENES	_	•	· -	+	-			_	•	•	•			_	_	_	+	+	•	•	•	_	_	•	_				_		+	•			_	+	•	+	_			•			_	+	╞	4
BELIEF		•								•	•								•					•									٠				•					•						3
TARO COLLECTION	ļ				1										4	-			1																1													
TARO TAMAI SNOWSURFER LS		•	•		•	•		•			•	٠	•		•		·	•			•	•				•											•	•	•								_	4
TARO TAMAI SNOWSURFER		•	•		•	•		•			•	•	•		•		•	•			•	•				٠											•	•	•									4
SPLITBOARDING																																																
WAIVE	•	•	• •	•	•	·	•				•	•	•		•		•		•		•	•						•									• •							•			•	8
ASPECT				•	•	•	•				•	•	•		•		•					•					•										•							•	•		•	9
MEN'S ZONAL																																																
ORTON				•	•	•	•				•	•	•		•			•			۰	•						•									•				•							8
HANFORD		•		•	•				•		•	•	•		•						•		•						•								•				•						T	7
BOUNDARY									•		•	•					╈			T	•				T				•		\top			Π							•						1	6
MEN'S CONDA™																																															<u>نہ</u>	
THRAXIS																																																10
HOLGATE	╈		+													1		+	+	+					+				+		+					+			+						+	+	+	8
MAYSIS	+		+			H	\vdash	+		+		•		+		-		+	+	+		+		+	+			\square			t	-		H		+			+		\vdash	$\left \right $	+	+	+	+	+	7
MAYSIS WIDE	+		+			\square	\vdash	+		+		•		+		-		+		-		+	•	+	+			\square			+					+			+		\vdash	\square	-		+	+	+	7
MEN'S LACE																																						1		1								
EVASION																																																7
OVERDRAFT	+		+	-	-	\vdash	F	+	+		•	•	-	+	-		•	+				+	-	+	+				-	•						+	•	+	+	-	\vdash	\square	+	•	-	+	•	5
UVERDRAFT MEN'S ENTRY BOA®									*		•	•	•										<u> </u>							•							•							•			_	э
RAIDER	+	-	-	-		$\left \right $		+	+	·	•	•	_	-	_	-	-	-	•	-	•	+	·	-	+				-	•	-					+		•	+	•	\vdash	$\left \cdot \right $	+	+	_	+	+	5
ROSKO	+	•	+	+		\vdash	\vdash	-	•	-	•		_	-	_	+	+	+	-	•	•		+	•	+			\square	-	-	+	•				+	•	+	-	-	-	•	-	-		+	╞	4
MARKET		•								•	•								•					•									•				•					•						3
YOUTH COLLECTION								1						1															1										1				1					
YOU+H	1	•	•							•	•							1							•										•			•				\square	•				\perp	3
MINI TURBO											•									•					•										•		•						•				\bot	2
LIL KAT											•									•					•										•		•						•					2
RENTAL COLLECTION																																							Ţ									
MAYSIS RENTAL		•	• •	•	•				•		•	•				•	•												•							•	• •									•		7
HAVEN RENTAL	T	•	•		•				•		•	•						T	•					•							•					•	• •		Τ							•		4
RAIDER RENTAL	T	•			•				•		•	•							•			1		•	1						•					•										•	T	4
VANDAL RENTAL	1		T			Π		1			•							T					+	1	•						T					•			1	1	1		•				1	2
	1			1	1	1			1	-	1									1					_	-				-1	1		1					1	1			ل_					<u>ــــــــــــــــــــــــــــــــــــ</u>	ل ـــــ



K LANDSCAPE COLLECTION







EXTRAVISION

DREAMSICLE







T

Not Red



LIME LITE

SPELLCASTER







MEN'S FREESTYLE COLLECTION



DEEP COLLECTION



14



FREELOADER

ISOLATOR



SPECIAL EFFECTS:

148



152

VANDAL

KANDI

LIL KAT



K2 SNOWBOARDING | 2024/2025



NISEKO PLEASURES TREE SPLITTER



140



144

LIL MINI



CLICKER™ X HB WOMEN'S



ALBANY

BLACK





NETWORK







MOSS / KENNEDI DECK

PRINT SHOP

MERIDIAN



BLACK C/O





PINK

R BEDFORD



BLACK C/O



CASSETTE



GREY





CREAM / PARKER SZUMOWSKI



BLACK C/O



GREY

BLACK C/O



DEEP BLUE

PROGRAM

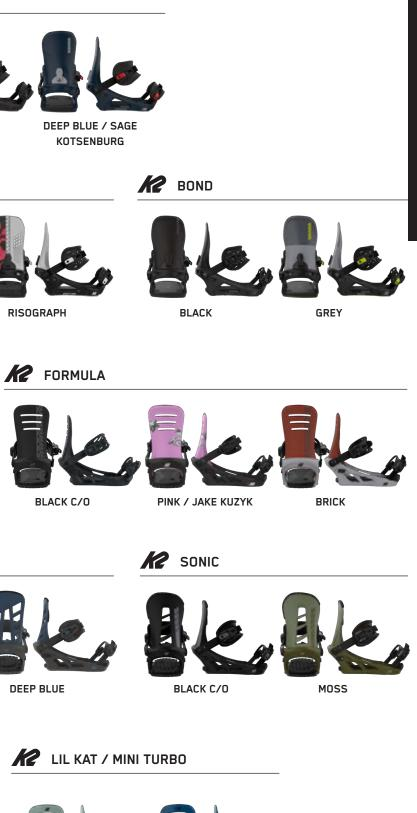














CLICKER™ X HB



BLACK



MAYSIS X HB BLACK, DEEP BLUE

MAYSIS X HB WIDE BLACK





BLACK, GREY



KINSLEY X HB BLACK

MEN'S ZONAL BOAR





ORTON SAGE KOTSENBURG SIGNATURE MODEL BLACK, DEEP BLUE

HANFORD BLACK, FOREVERGREEN, GREY

MEN'S CONDA™





THRAXIS BLACK

MEN'S LACE





CURTIS CISZEK SIGNATURE MODEL PINE

OVERDRAFT BLACK, BRICK, RISOGRAPH





RAIDER

BLACK C/O, TRAIL, PRINT SHOP









FORMAT

BLACK C/O

WOMEN'S ZONAL BOA®



TRANCE BLACK, DEEP BLUE / LORANNE SMANS



TRANCE WIDE BLACK



KINSLEY BLACK, TRAIL, PSYCH

R WOMEN'S CONDA™



CONTOUR BLACK, PRINT SHOP, PURPLE HAZE



COSMO LIGHT GREY

WOMEN'S LACE

WOMEN'S ENTRY BOA®



HAVEN BLACK C/O, DEEP BLUE, CREAM





WAIVE BLACK

ASPECT BLACK

BENES

BLACK C/O



BELIEF BLACK C/O

R TARO TAMAI SNOWSURFER



TT SNOWSURFER TT SNOWSURFER LS BROWN YELLOW



YOU+H

BLACK, FOREVERGREEN, TRAIL



JADE



HOLGATE

BLACK

EVASION





ROSKO BLACK C/O

К YOUTH





K2 SNOWBOARDING | 2024/2025





HANFORD WIDE BLACK







OVERVIEW: BOOTS

BOUNDARY BLACK, GREY, PINE





MAYSIS WIDE BLACK








MARKET BLACK C/O





MINI TURBO BLUE



GLOBAL CONTACT INFORMATION

MANUFACTURER & US IMPORTER K2 Sports, LLC 413 Pine St 3rd Floor Seattle, WA 98101 USA CANADA IMPORTER 1 Westside Dr #7 Toronto, Ontario M9C1B2 Canada

K2 SNOWBOARDING | 2024/2025





JAPAN IMPORTER TMM Bldg 6F 1-10-5 Iwamoto-Cho Chiyoda-Ku Tokyo, Japan 101-0032

EUROPE IMPORTER

K2 Sports Europe GmbH Seeshaupter Str. 62 82377 Penzberg Germany

NORWAY IMPORTER

Industrieveien 29 N-2836 Biri Norway

